



Main Menu

TABLE OF CONTENTS



STEP OUTSIDE

A house is not confined by its walls. Backyard places have evolved into living spaces. Whether for play, work, or relaxing, outdoor living is being embraced more than ever.

Outdoor living encapsulates, among others, a three season room, patio, outdoor kitchen, outdoor bar, fire pit or fireplace, or pool. An abundance of projects can make spending time with the outside elements a gratifying experience. As customization moves out the door, personal needs and preferences serve as motivation.

With the improvement to or addition of an outdoor living space, a home's value can escalate, but so can the value of spending time outside. There's a natural appeal to basking in nature.

Since nature plays such an important role in well-being, outdoor areas continue to gain more significance in the overall design of a space with the addition of pools, patios, outdoor kitchens, and fireplaces. As one of the top design trends of the year, outdoor projects emphasize the element of comfort, style, and safety, as more individuals look to entertain, exercise, and relax in the open air. These skillfully designed open-air retreats provide an extension of interior living and working spaces, as we see a blurring of the lines between interior and exterior environments.

Suzanne Zurfluh

Director of Design and Trend Emser Tile™

Emser Bauhaus



PONDER & PLAN

There are considerations for outdoor living, such as how the space will be used, setting a realistic budget, selecting the desired products, and more. Allow time to think it through and plan accordingly. Having a strategy is paramount to project success.



Emser Rhapsody

The following pages cover various factors and ideas, and provide inspiration. Indulge in the possibilities.

The boundary of the home extends into the realm of nature. **Welcome the comfort** of the climate with outdoor living.

Emser Bauhaus



Outdoor living is currently a very hot design trend.
Outdoor living is just what it sounds like; homeowners are spending more time eating, visiting, working, and relaxing outside when they are home. Consequently, more beautiful outdoor spaces are being created to serve as extensions of a home's interior living spaces.

Patrick Warren

Vice President of Residential Sales Dealer & Showrooms | Daltile®



THREE SEASON ROOM

Seasons change, but enjoyment of a three season room can endure. The inside and outside converge in this space. Being able to enjoy nature while remaining protected from the elements is likely why these rooms are popular

home additions.


An essential component is abundant outdoor views. This can be achieved with glass doors, a retractable wall, or large or numerous windows. Ensure the windows can open or have screens to let a bit of nature inside.

For furniture decisions, comfort and style need to coexist. The décor will play a large role in defining the room's personality. A key influential factor is the preferred style, whether coastal, contemporary, industrial, vintage, or any other.

Technology advancements have expanded flooring choices. Since three season rooms can incur moisture, consider waterproof options for luxury vinyl plank, luxury vinyl tile, hardwood, and laminate. There is also waterproof carpet which, if desired, can be bound into a custom area rug. Tile and natural stone make great selections as well. Regardless of which floor makes it underfoot, the array of colors, sizes and textures provide ample opportunity to give character to the space.

Finally, wall color and lighting play vital roles in completing the aesthetic, from relaxing to energizing to simple comfort.

It's a jungle out there, but a three season room doesn't have to resemble one.
With each piece, be sure to maintain a cohesive approach to the design.



Stanton | Jetset



Armstrong | Empower







PATIO

The patio's popularity remains evident. It's an ideal place for cooking a meal, gathering for celebrations, or sitting in the sun.

Before glancing to the sky, look down for inspiration. Patio flooring can take on numerous forms which reach beyond the standards of concrete or wood. Create an upscale appearance with ceramic tile, porcelain, or natural stone. A slip-resistant selection should be given extra consideration. Each have an assortment of colors, textures and shapes for immediate eye-appeal. There are options with patterns or experiment with varying sizes and layouts to create a pattern.


The designer look of carpet can make its way outside as well. Multiple styles can be converted to a custom area rug to produce a statement piece. An enviable patio floor awaits.

When space is abundant, limitations begin to diminish. The patio may encompass an outdoor kitchen, outdoor bar, dining table and chairs, lounge chairs or a hammock, decorative planting, and a pergola for protection. It can also be broken into zones for specific uses, including a work area should the need arise.

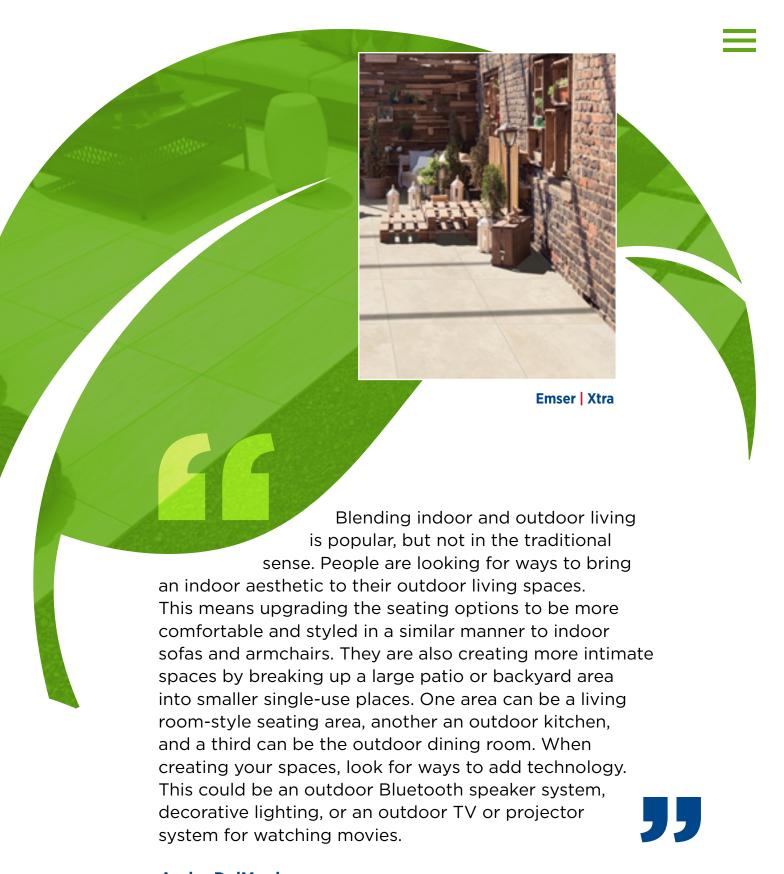
If space is confined, that doesn't need to suppress the design creativity. The cooking area may be comprised solely of a grill, yet opportunity exists for big ideas. Colorful seating can demand attention. Illuminate the patio with lighting options that suit the décor. Go beyond the ordinary to make a patio extraordinary.











Andra DelMonico

Lead Interior Designer | Trendey



OUTDOOR KITCHEN

Consume a full course meal at a table shared with Mother Nature.

The past few years have played witness to momentum being built with bringing the kitchen outdoors. Many of the elements which reside indoors can make an appearance with an outdoor kitchen.

When it comes to cooking, whether an upscale grill or outdoor stove, there will probably be multiple burners and a warming area. After all, a full meal is likely being prepared.

The cooking area is surely to be surrounded by a countertop that's attractive, hygienic, and durable. Material options consist of tile, granite, marble, quartzite, and several others. Peruse the numerous colors, textures and veining to unearth the ideal look.

Since food will be served, consider the seating needed. A fashionable dining table and chairs can and should be present with outdoor kitchens.

Stainless steel tends to be the favorite for outdoor faucets and sinks, but copper and brass are viable options as well. A variety of sizes and styles (think: pull-down faucets) offer design flexibility to match practical needs.







Daltile Natural Quartzite (countertop), **Scripter** (floor)



Emser Rhapsody



For storage considerations, cabinet materials differ than those used inside. Stainless steel and aluminum rank high, but a small number of woods can be used, such as teak. Outdoor cabinets are also available in composite materials which provide more design and color to an outdoor space. Remember the elements when considering the material as well as what is stored.

Tile or stone are great flooring options, not only for their appearance and performance, but also for cleaning. They offer great back splash choices as well, from muted to bold. Still, carpet isn't to be ignored. Styles suited for the outdoors can add a timeless or trendy look to an outdoor kitchen.



Emser | Sterlina



Functionality is key. Make sure the space is functional and serves the purpose you need it to. For example, if you're adding an outdoor kitchen, consider how much cooking and entertaining you'll be doing and design the space accordingly.

John LindenInterior Designer
Mirror Coop Design

One trend that I absolutely love about outdoor living is edible gardening. Since people are also bringing the kitchen outside, it's only practical to have your resources right there, too. It's sustainable, you'll have fresh produce, and you'll save money. If your backyard permits, you can

would allow a vertical garden! You can line the pathways and surround the seats with potted plants so it won't consume a lot of floor area and would even become a decoration.

utilize the perimeter and incorporate the garden into the design. Even a small space

Giovanni Scippo

Director | 3D Lines



OUTDOOR BAR

Raise a glass to the great outdoors with the addition of a bar. This can be a stylish place to gather, converse, and quench thirst.

An outdoor bar can be encased by tile, porcelain or stone. Each carries characteristics – color, texture, size, and shape – which give the space a touch of finesse. Whether part of the bar wall, adjoining columns, or underfoot, they are each a satisfying choice.

The countertop plays an integral role as the hub for serving drinks and snacks. It can complement the other elements or provide a little contrast. The bar countertop should be fashionable, durable, and hygienic, using materials like tile, quartzite, marble, granite, and more.

Storage for glassware will be needed, which can be shelving or cabinets made from stainless steel, aluminum, select woods (e.g., teak) or composite materials. Add a small fridge for cold beverages. A spout (or two) for favorite drinks might also make the list.

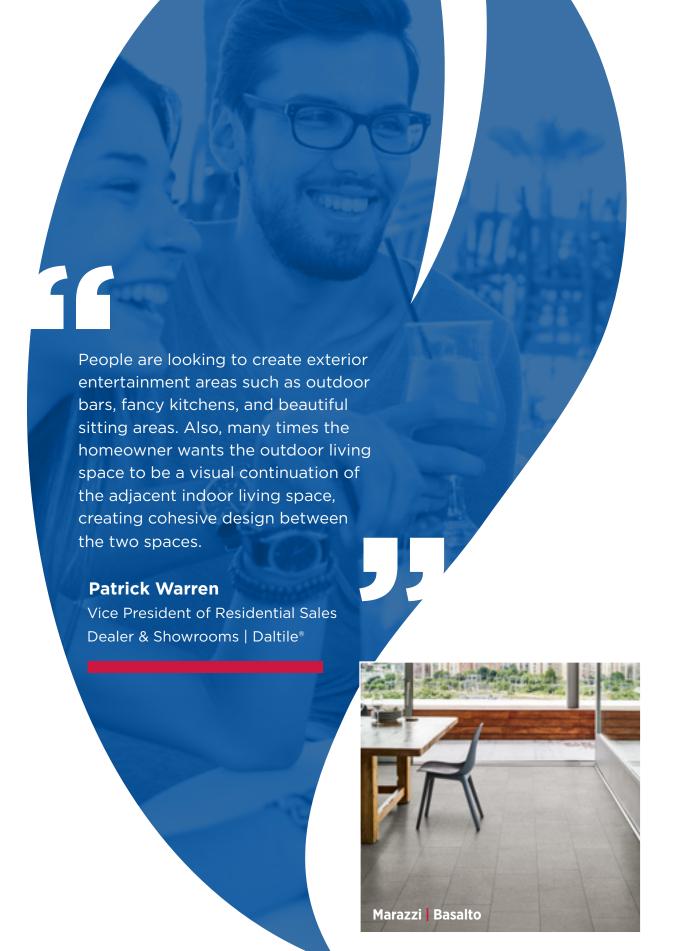
When the glasses are empty, having a faucet and sink at the bar will come in handy, made from stainless steel, copper, or brass, depending on the design theme. Elegant lighting adds the finishing touch on the proper mood.














FIRE PIT & FIREPLACE

Adding a fire pit or fireplace to the backyard is a hot trend. Nestling up to the warmth allows outdoor living to exist even when the temperature cools. Plus, they have the added perk of providing a radiant ambiance.

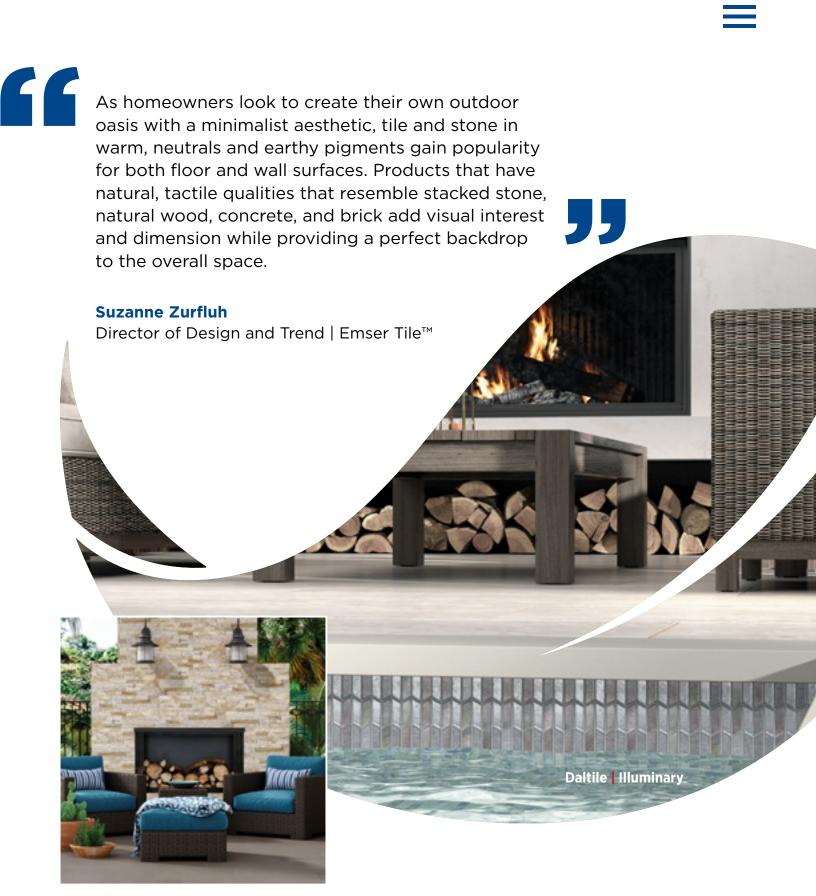
Natural stone, such as travertine or quartzite, is an excellent choice for surrounding a fireplace or fire pit. The stacked look provides an exquisite appearance paired with the stamina to withstand the heat. Allow for ample, stylish seating around the flames.

Either addition extends character to the backyard, especially after the sun has set. Outdoor living can be a glowing experience with the existence of a fire pit or fireplace. Warm up to the idea.









Daltile | Stacked Stone




POOL

Float the idea of having a pool be part of any outdoor living project.

Regardless of its size or shape, there's much to enjoy about its addition.

On the surrounding surface, slip resistant tile or natural stone envelope the water with design personality. Inside the water, pool-rated tile can sparkle. This is especially true for small mosaics in blue or green hues.







Elevate a pool with an adjoining waterfall wall accentuated by stone or tile. With ambient lighting, the ideal environment is established.

Dive into a pool addition and cool off after acting on this hot trend.













In warmer climates, pools have become an integral part of the outdoor living lifestyle. They have gone from being a simple hole in the ground to a mini oasis escape that takes elements from tropical resorts. You'll see large decking or stone patios built out around the pool. Arranged on them are cabana-style coverings, lounge-style chairs, and an outdoor bar. You'll also see pools that may not be deep, so more as wading or lounge pools that are shallow in depth.

Andra DelMonico Lead Interior Designer | Trendey





SUMMARY

With a little cooperation from Mother Nature, outdoor living has not only grown in popularity, but also expanded its reach.

Three season rooms are being reimagined, patios are being upgraded, pools designs are being elevated, as other projects gain momentum, including outdoor kitchens, outdoor bars, and fire pits and fireplaces.

Transform an idea into reality and bask in the beauty of nature. Outdoor living has evolved into more than a trend – it's a part of home life. Boundless possibilities exist. Relax and indulge in outdoor living.

Emser | Stacked White





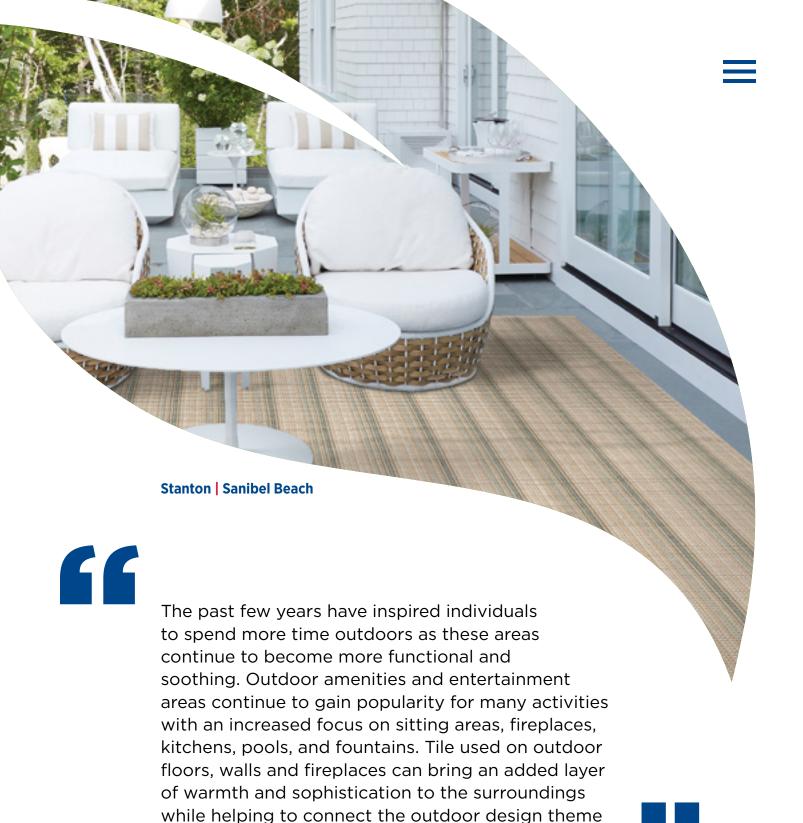
Marazzi Creativo

Create a focal point.

Whether it's a beautiful fireplace, a pool with a waterfall feature, or a stylish outdoor bar, choose one element that will be the star of the show

John LindenInterior Designer
Mirror Coop Design







to the interior space.

Director of Design and Trend | Emser Tile™



THE PERKS OF PARTNERING WITH PROSOURCE

ProSource Wholesale® is the source for outdoor living.


Choose from the latest styles and trends. You can also see them at the home with free sample checkout.

You'll work with a dedicated account manager who will take the time to understand your vision. It's personalized service that's tailored to your needs.

Enjoy the shopping experience in a private showroom, available only to our members and their clients. It's a relaxed environment that removes stress from the process.

With low, wholesale prices, you won't pay retail markups. Our local showrooms carry national buying power and we pass the savings on to you. As a result, your budget goes further.

There's so much more. The list of benefits is vast. Contact or visit your local showroom to discover why ProSource is the source for home and commercial project success.







Helping our trade pros and their customers complete successful projects.



Products & Pros for Home & Commercial Projects

1.800.787.7748 www.prosourcewholesale.com



© LEMI - ProSource 2022

ProSource Wholesale® showrooms are independently owned and operated under license from Leading Edge Marketing Inc. Products and prices may vary by location. Contact or visit your local showroom for details. Each ProSource® showroom offers a wide range of products sourced from suppliers around the world, but also carries items curated to its local market and members, with special pricing, promotions, selections, and offerings tailored to the needs of the community. Support excellent local entrepreneurs at ProSource.