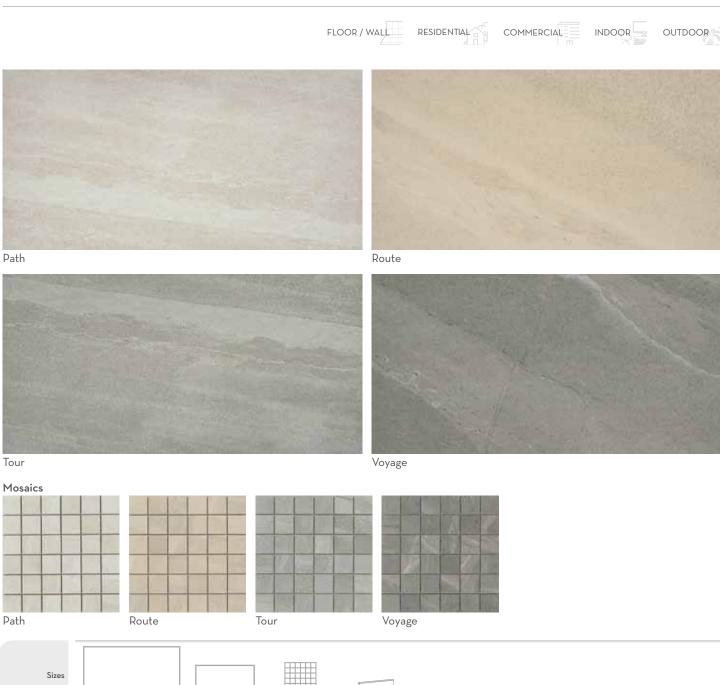
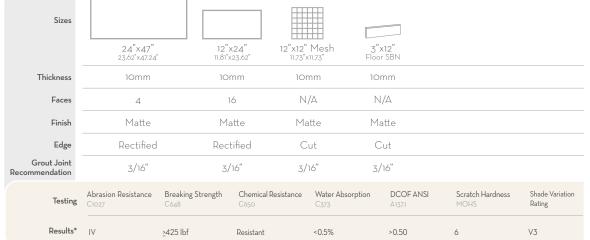


FLOOR TILE





Product and Installation Details | ANSI A108.02 Section 4.3.8.2 - For running bond/brick joing patterns utilizing tiles (square or rectangular) where the side being offset is greater than 18" (nominal dimension), the running bond offset will be a maximum of 33% unless otherwise specified by the tile manufacturer. If an offset greater than 33% is specified, specifier and owner must approve mock-up and lippage.





Red List Free

- ٧٥٥
- Product Packaging is 100% recyclable

Access II™ brings the classic aesthetic of sandstone to life through dynamic patterning. High-definition swathes of color shift across the tile for visual movement. Cool tones in a matte finish lend an approachable sense of modernity.

### ACCESS II<sup>TM</sup> Glazed Porcelain



RESIDENTIAL

COMMERCIAL







Advance Cue

Results*	V	>500 lbf	Resistant	<.50%	<0.42	7	V2
Testing	Abrasion Resistance	Breaking Strength C648	Chemical Resistance	Water Absorption C373	DCOF ANSI A137.1	Scratch Hardness	Shade Variation Rating
Grout Joint ecommendation	1/8"	5.	/64"				
Edge	Rectified	Cut/F	Rounded				
Finish	Polished	Pol	ished				
Faces	24	1	V/A				
Thickness	10mm	10	omm				
Sizes	11"x23" 11.41*x23.23*	3" Floo	x23" or SBN				

Product and Installation Details | ANSI A108.02 Section 4.3.8.2 - For running bond/brick joing patterns utilizing tiles (square or rectangular) where the side being offset is greater than 18' (nominal dimension), the running bond offset will be a maximum of 33% unless otherwise specified by the tile manufacturer. If an offset greater than 33% is specified, specifier and owner must approve mock-up and lippage.









Action  $^{\text{IM}}$  uses high-definition printing to recreate veincut marble in a modern color palette with a beautiful polished finish. All colors are available in a matte finish in our  $\mathsf{Motion}^{\mathsf{IM}}$  series.

# ACTION™ Glazed Body Match Porcelain



RESIDENTIAL







Bosco

Foresta





Pianta



Product and Installation Details | ANSI A108.02 Section 4.3.8.2 - For running bond/brick joing patterns utilizing tiles (square or rectangular) where the side being offset is greater than 18" (nominal dimension), the running bond offset will be a maximum of 35% unless otherwise specified by the tile manufacturer. If an offset greater than 33% is specified, specifier and owner must approve mock-up and lippage.



Red List Free

- V
- Health Product Declaration (HPD) provided



Albero™ skillfully incorporates the visual features of wood in glazed ceramic tile. Bringing to life the warmth and cozy feeling of natural wood, it is offered in natural earthy colors and a standard wood plank size.

### ALBERO™ Glazed Ceramic



RESIDENTIAL

COMMERCIAL

INDOOR

OUTDOOR



Apex



Cliff



Crest

Sizes							
	9" 9.17"	'×47" '×47.24"					
Thickness	10.	.5mm					
Faces		18					
Finish	M	1atte					
Edge	Pre	essed					
Grout Joint Recommendation	3	i/16"					
Testing	Abrasion Resistance C1027	Breaking Strength C648	Chemical Resistance C650	Water Absorption C373	DCOF ANSI A137.1	Scratch Hardness MOHS	Shade Variation Rating
Results*	III	≥300 lbf	Resistant	≤0.50%	<u>≥</u> 0.60	7	V3

Product and Installation Details | ANSI A108.02 Section 4.3.8.2 - For running bond/brick joing patterns utilizing tiles (square or rectangular) where the side being offset is greater than 18" (nominal dimension), the running bond offset will be a maximum of 33% unless otherwise specified by the tile manufacturer. If an offset greater than 33% is specified, specifier and owner must approve mock-up and lippage.





Red List Free

- · ·
- Health Product Declaration (HPD) provid
- \*For more information visit www.emser.com. Always consult a professional for proper usage and installation.




















White Gray

#### Mosaics



Results*	IV	≥250 lbf	Non-Resistant	>5.0%	<0.42	7	V2
Testing	Abrasion Resistance	Breaking Strength C648	Chemical Resistance C650	Water Absorption C373	DCOF ANSI A137.1	Scratch Hardness MOHS	Shade Variation Rating
Grout Joint ecommendation	3/16"	3/16"	3/16"	5/32"	5/32"		
Edge	Pressed	Pressed	Pressed	Pressed	Pressed		
Finish	Matte	Matte	Matte	Matte	Matte		
Faces	8	8	8	N/A	N/A		
Thickness	8.4mm	8.4mm	8mm	7.3mm	8.4mm		
Sizes	18"x18" 17.60"x17.60"	13"×23" 12.68"×22.56"	12"X12" 1.	2"x12" Mesh 12.28"x12.28"	3"x12" Floor SBN		


Product and Installation Details | ANSI A108.02 Section 4.3.8.2 - For running bond/brick joing patterns utilizing tiles (square or rectangular) where the side being offset is greater than 18" (nominal dimension), the running bond offset will be a maximum of 33% unless otherwise specified by the tile manufacturer. If an offset greater than 33% is specified, specifier and owner must approve mock-up and lippage.





Anthem™ embodies the minimalist effects of limestone with abstract movement in a durable ceramic tile. Exploring the boundaries of what limestone-like shading can evoke, Anthem's earthy tones result in a cool, contemporary surface.

### ANTHEM<sup>TM</sup> Glazed Ceramic



RESIDENTIAL







Era Memoir

#### Mosaics



Era Memoir



Product and Installation Details | ANSI A108.02 Section 4.3.8.2 - For running bond/brick joing patterns utilizing tiles (square or rectangular) where the side being offset is greater than 18" (nominal dimension), the running bond offset will be a maximum of 35% unless otherwise specified by the tile manufacturer. If an offset greater than 33% is specified, specifier and owner must approve mock-up and lippage.



- Red List Free
- D) provided upon request
- Product Packaging is 100% recyclable

Archive $^{\mathsf{TM}}$  is inspired by the structural movement of veincut marble. Bold lines and color variation bring heightened contrast to draw in the eye. Available in a matte finish in our Chronicle $^{\mathsf{TM}}$  series.

### ARCHIVE<sup>TM</sup> Glazed Porcelain















Ensenada

Mexicali






Rosarito

Tecate

Mexicali, Rosarito, and Tecate Available in Sizes 18"x18", 12"x24" Ensenada Available in 18"x18", 14"x14", 12"x24"









Ensenada

Mexicali


Rosarito

Tecate

Sizes	18"x18" 17.72"x17.72"	14"x14" 13,78"x13.78"	12"×24" 12.01*×23.86"	13"x13" Mesh 12.99"x12.99"	3"x13" SBN Ensenada Only	
Thickness	8.3-9.0mm	8.0-8.5mm	9.1-9.5mm	8.5mm	8.5mm	
Faces	5	4	8	N/A	N/A	
Finish	Matte	Matte	Matte	Matte	Matte	
Edge	Pressed	Pressed	Pressed	Cut	Cut	
Grout Joint Recommendation	3/16"	3/16"	3/16"	3/16"	3/16"	

Testing	Abrasion Resistance	Breaking Strength	Chemical Resistance	Water Absorption	DCOF ANSI	Scratch Hardness	Shade Variation
	C1027	C648	C650	C373	A137.1	MOHS	Rating
Results*	IV	≥250 lbf	Resistant	<u>≤</u> 7%	<u>≥</u> 0.42	7	V2

Product and Installation Details | ANSI A108.02 Section 4.3.8.2 - For running bond/brick joing patterns utilizing tiles (square or rectangular) where the side being offset is greater than 18" (nominal dimension), the running bond offset will be a maximum of 35% unless otherwise specified by the tile manufacturer. If an offset greater than 33% is specified, specifier and owner must approve mock-up and lippage.



#### Sustainability Attributes

 ${}^*\!For more information visit www.emser.com. Always consult a professional for proper usage and installation.$ 



Baja<sup>™</sup> brings the simple elegance of natural limestone in a ceramic tile. A universally appealing color palette and varied sizes offers numerous design opportunities.





RESIDENTIAL

COMMERCIAL

INDOOR

OUTDOOR

POOL



Ardor



Fervor



Honor



Rigor



Valor

Sizes		6"x35" 5.91°x35.43"					
Thickness		10mm					
Faces		10					
Finish		Matte					
Edge		Pressed					
Grout Joint Recommendation		3/16"					
Testing	Abrasion Resistance C1027	Breaking Strength C648	Chemical Resistance C650	Water Absorption C373	DCOF ANSI A137.1	Scratch Hardness MOHS	Shade Variation Rating
Results*	III IV (Ardor)	>250 lbf	Resistant	<0.5%	>0.60	7	V2
Custoinability Att	at the second						

Product and Installation Details | ANSI A108.02 Section 4.3.8.2 - For running bond/brick joing patterns utilizing tiles (square or rectangular) where the side being offset is greater than 18" (nominal dimension), the running bond offset will be a maximum of 33% unless otherwise specified by the tile manufacturer. If an offset greater than 33% is specified, specifier and owner must approve mock-up and lippage.





- Red List Free
- Health Product Declaration (HPD) provided upon reques
- Product Packaging is 100% recyclable

Banzai<sup>™</sup> porcelain tile features the highly coveted wood look perfect for those who love design – from modern to classic cottage, and all styles in-between. Banzai is available in 6"x35" planks with five wood-looks.

# BANZAI<sup>TM</sup> Glazed Porcelain


























Sizes	8"x8" 7.87"x7.87"	9"x10" 9.06'x10.47*					
Thickness	8mm	9mm					
Faces	10	10 15 (Floral)					
Finish	Matte	Matte					
Edge	Rectified	Pressed					
Grout Joint Recommendation	1/8"	1/8"					
Testing	Abrasion Resistance C1027	Breaking Strength C648	Chemical Resistance C650	Water Absorption C373	DCOF ANSI A137.1	Scratch Hardness MOHS	Shade Variation Rating
Results*	III	>350 lbf (8x8) >375 lbf (Hex)	Resistant	<0.50%	>0.55 (8x8) >0.60 (Hex)	6	V2





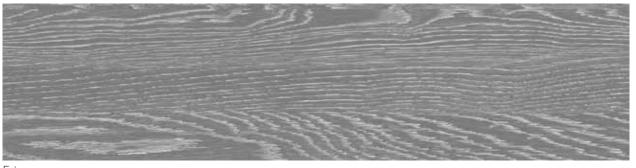
- Dod List Free
  - ealth Product Declaration (HPD) provided upon request
- Product Packaging is 100% recyclable

Bauhaus honors a design movement that continues to inspire today. The collection stresses the inherent beauty in geometry and simplicity, as well as the importance of quality materials. Subtle color gradiations draw the eye and create a unique visual experience, whether on walls or on floors.

#### **BAUHAUS**

Glazed Porcelain





Erie



Nasser



Tahoe



Product and Installation Details | ANSI A108.02 Section 4.3.8.2 - For running bond/brick joing patterns utilizing tiles (square or rectangular) where the side being offset is greater than 18" (nominal dimension), the running bond offset will be a maximum of 33% unless otherwise specified by the tile manufacturer. If an offset greater than 33% is specified, specifier and owner must approve mock-up and lippage.





Beach Wood™ breathes life into contemporary surfaces in the form of wood look panels. Beach Wood™ consists of distinct wooden tones which evoke rich detail and texture across a variety of faces.

#### **BEACH WOOD**

Glazed Porcelain



RESIDENTIAL

COMMERCIAL

INDOOR





Beige



Taupe



Honey



Product and Installation Details | ANSI A108.02 Section 4.3.8.2 - For running bond/brick joing patterns utilizing tiles (square or rectangular) where the side being offset is greater than 18" (nominal dimension), the running bond offset will be a maximum of 33% unless otherwise specified by the tile manufacturer. If an offset greater than 33% is specified, specifier and owner must approve mock-up and lippage.





• Red List Fre

- \((
- \*For more information visit www.emser.com. Always consult a professional for proper usage and installation.

The Beckway<sup>™</sup> series provides the classic look of wood with the ease of care that only porcelain tile can provide. With a neutral color palette reminiscent of the finest woods, Beckway is perfect for traditional and modern settings. Available in a 6"x24" size, this natural looking wood tile is sure to bring life to any room.

### BECKWAY<sup>TM</sup> Glazed Porcelain



RESIDENTIAL

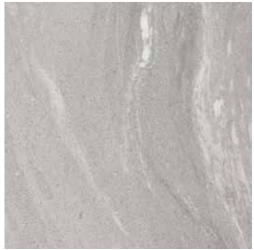






White

 $\mathsf{Sand}$ 



Gray

Sizes	16"X16" 15.87"x15.87"	12″x12″ Me	esh 3"x	16" SBN			
Thickness	8.5mm	8.5mm	8.51	mm			
Faces	9	N/A	N,	/Δ			
Finish	Matte	Matte	Ma	tte			
Edge	Pressed	Cut	Cut/Ro	ounded			
Grout Joint Recommendation	3/16"	3/16"	3/	16"			
Testing	Abrasion Resistance C1027	Breaking Strength C648	Chemical Resistance C650	Water Absorption C373	DCOF ANSI A137.1	Scratch Hardness MOHS	Shade Variation Rating
Results*	Check Website	Check Website	Check Website	Check Website	Check Website	Check Website	V <sub>3</sub>
	ributes  Declaration (HPD) provice ging is 100% recyclable	led upon request	• VOC Free				



Simplicity meets style. Subtly reminiscent of the layered look associated with sandstone, Belstar<sup>™</sup> ceramic tile breathes elegance into installations. Well-loved neutrals in both warm and cool tones strike the right balance with variation in both color and texture.





FLOOR / WALL RESIDENTIAL







White

Ivory



Silver

Sizes	16"x16" 15.87"x15.87"	12"×24"	12"x12"	Mesh	3"x12" Floor SBN		
Thickness	8.5mm	8.5mm	Check V	Vebsite	Check Website		
Faces	12	8	N/	A	N/A		
Finish	Matte	Matte	Mai	tte	Matte		
Edge	Pressed	Pressed	Сі	ıt	Cut/Rounded		
Grout Joint Recommendation	3/16"	3/16"	3/1	6"	3/16"		
Testing	Abrasion Resistance C1027	Breaking Strength C648	Chemical Resistance C650	Water Absorpt C373	ion DCOF ANSI A137.1	Scratch Hardness MOHS	Shade Variation Rating
Results*	Check Website	Check Website	Check Website	Check Website	e Check Website	Check Website	V2
	ributes  Declaration (HPD) providing is 100% recyclable	ded upon request	• VOC Free				

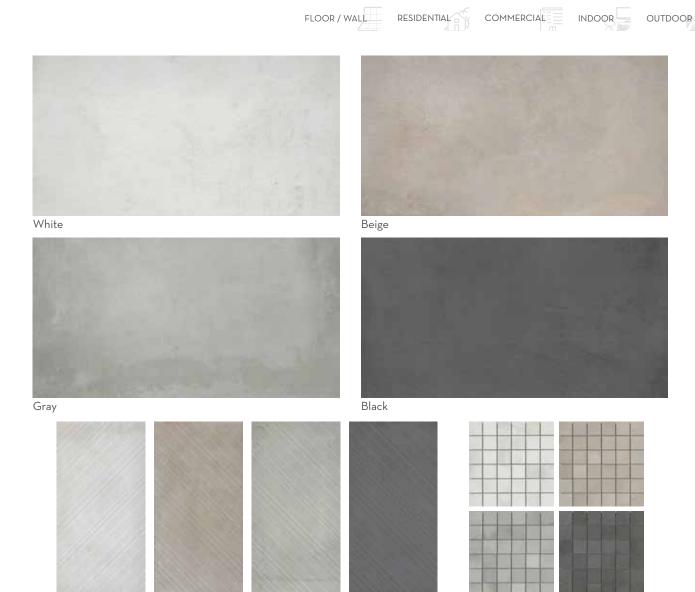


- ${\rm *For\,more\,information\,visit\,www.emser.com.\,Always\,consult\,a\,professional\,for\,proper\,usage\,and\,installation.}$

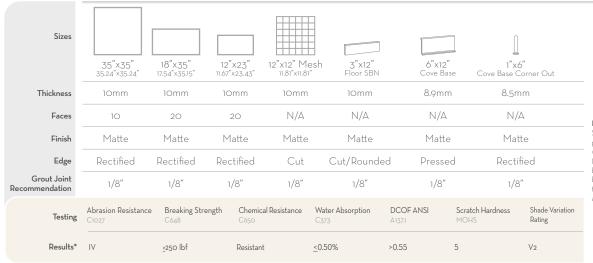
Modern luxury comes alive with the stone look of Borgata™ ceramic tile. Designed for use on both floors and walls, the elegance of shading and veining is front and center with this collection of neutrals. Available in two sizes and three nuetral colors, Borgata makes a statement reality.







Diagonal Pattern Available in 18"x35" Only | Left & Right Styles Available



Product and Installation Details | ANSI A108.02 Section 4.3.8.2 - For running bond/brick joing patterns utilizing tiles (square or rectangular) where the side being offset is greater than 18" (nominal dimension), the running bond offset will be a maximum of 33% unless otherwise specified by the tile manufacturer. If an offset greater than 33% is specified, specifier and owner must approve mock-up and lippage.





- Red List Free
  - ealth Product Declaration (HPD) provided upon reques
- Product Packaging is 100% recyclable





Borigni<sup>™</sup> is a glazed body match porcelain with an industrial, urban aesthetic. Replicating the look of concrete in a variety of sizes, patterns and mosaics, Borigni<sup>™</sup> provides a seamless look indoors to outdoors.

#### BORIGNI™

Glazed Body Match Porcelain



















Ivory Taupe Brown





Silver Carbon

#### Mosaics



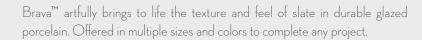
Sizes	13"×13" 13.11*x13.11*	12"x24" 11.81'x23.62"	13"x13" Mesh	13"x13" Mesh	3"x13" Floor SBN		
Thickness	8.5mm	10mm	8.5mm	8.5mm	8.5mm		
Faces	17	11	N/A	N/A	N/A		
Finish	Matte	Matte	Matte	Matte	Matte		
Edge	Pressed	Pressed	Cut	Cut	Cut/Rounded		
Grout Joint Recommendation	3/16"	3/16"	3/16"	3/16"	3/16"		
Testing	Abrasion Resistance C1027	Breaking Strength C648	Chemical Resistance C650	Water Absorption C373	DCOF ANSI A137.1	Scratch Hardness MOHS	Shade Variation Rating
Results*	IV	>325 lbf	Resistant	<0.50%	>0.45	8	V2

Product and Installation Details | ANSI A108.02 Section 4.3.6.2 - For running bond/brick joing patterns utilizing tiles (square or rectangular) where the side being offset is greater than 18' (nominal dimension), the running bond offset will be a maximum of 33% unless otherwise specified by the tile manufacturer. If an offset greater than 33% is specified, specifier and owner must approve mock-up and lippage.





- Red List Free
  - Ith Product Declaration (HPD) provided upon request
- Product Packaging is 100% recyclable







Brava<sup>™</sup> | Carbon

RESIDENTIAL

COMMERCIAL

INDOOR

OUTDOOR

POOL



Cotto





White



Silver



Gray  ${\sf Charcoal}$ 

Sizes							
	2"x10" 2.36"x9.84	77					
Thickness	8mm						
Faces	24						
Finish	Matte						
Edge	Pressec	1					
Grout Joint Recommendation	3/16"						
Testing	Abrasion Resistance C1027	Breaking Strength C648	Chemical Resistance C650	Water Absorption C373	DCOF ANSI A137.1	Scratch Hardness MOHS	Shade Variation Rating
Results*	Check Website	>400 lbf	Resistant	<0.50%	>0.65	6	V <sub>4</sub>

- Sustainability Attributes

  Red List Free

  Health Product Declaration (HPD) provided upon request
  Product Packaging is 100% recyclable

What do you get when you take one of the world's oldest and humblest building materials and elevate it? Brique<sup>™</sup>! Consider for a statement wall in your kitchen or a durable statement floor sure to get compliments. Colors come in both cool and warm tones encouraging options for all tastes.

## BRIQUE<sup>TM</sup> Glazed Porcelain















White

Silver



Cream Graphite

Sizes							
	18"x18" 17.72"x17.72"	14"×14" 13.78"×13.78	B" 1	12"x24" 2.01"x23.86"			
Thickness	8.3-9.0mm	8.1-8.5mi	m 8	5.8-9.2mm			
Faces	12	24		16			
Finish	Matte	Matte		Matte			
Edge	Pressed	Pressec	d	Pressed			
Grout Joint ecommendation	3/16"	3/16"		3/16"			
Testing	Abrasion Resistance C1027	Breaking Strength C648	Chemical Resistance C650	Water Absorption C373	DCOF ANSI A137.1	Scratch Hardness MOHS	Shade Variation Rating
Results*	Graphite: II Silver, Cream: III White: IV	>250 lbf	Resistant	3.0-7.0%	>O.42	6	V <sub>4</sub>

Product and Installation Details | ANSI A108.02 Section 4.3.8.2 - For running bond/brick joing patterns utilizing tiles (square or rectangular) where the side being offset is greater than 18' (nominal dimension), the running bond offset will be a maximum of 33% unless otherwise specified by the tile manufacturer. If an offset greater than 33% is specified, specifier and owner must approve mock-up and lippage.





Brook<sup>™</sup> features the subtle and calming movement of a flowing river. The four earthy shades and three standard sizes provides endless design opportunities. The timeless and versatile design is sure to enhance any space.







RESIDENTIAL FLOOR / WALL

COMMERCIAL

INDOOR

OUTDOOR

POOL



Gray





Sizes	29"x29" 29.39*x29.39*	24"×47" 23.5"×47.09"	15"x29" 14.65'x29.39*	12"X24" 11.71'x23.5"			
Thickness	10mm	10mm	10mm	10mm			
Faces	16	8	32	32			
Finish	Matte	Matte	Matte	Matte			
Edge	Rectified	Rectified	Rectified	Rectified			
Grout Joint Recommendation	1/8"	1/8"	1/8"	1/8"			
Testing	Abrasion Resistance C1027	Breaking Strength C648	Chemical Resistance C650	Water Absorption C373	DCOF ANSI A137.1	Scratch Hardness MOHS	Shade Variation Rating
Results*	IV	>700 lbf	Resistant	<0.50%	>0.60	5	V2

Product and Installation Details | ANSI A108.02 Section 4.3.8.2 - For running bond/brick joing patterns utilizing tiles (square or rectangular) where the side being offset is greater than 18" (nominal dimension), the running bond offset will be a maximum of 33% unless otherwise specified by the tile manufacturer. If an offset greater than 33% is specified, specifier and owner must approve mock-up and lippage.





Silver





The Building Blocks™ Concrete line beautifully replicates the contemporary look of concrete while bringing in an added layer of warmth and sophistication. Designed to blend perfectly with other Building Blocks™ products, as well as the Back to Basics™ collection, this line provides endless design possibilities.

### BUILDING BLOCKS™ CONCRETE

Glazed Body Match Porcelain



RESIDENTIAL

COMMERCIAL



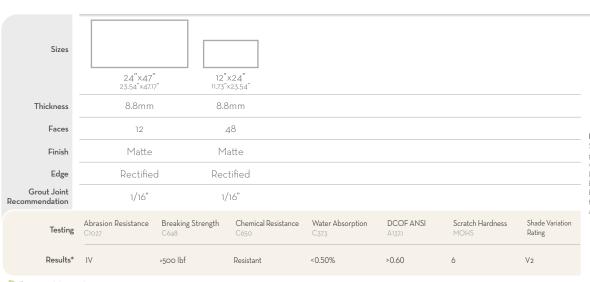




Steel



Bronze



Product and Installation Details | ANSI A108.02 Section 4.3.8.2 - For running bond/brick joing patterns utilizing tiles (square or rectangular) where the side being offset is greater than 18" (nominal dimension), the running bond offset will be a maximum of 35% unless otherwise specified by the tile manufacturer. If an offset greater than 33% is specified, specifier and owner must approve mock-up and lippage.





- Red List Free
- PD) provided upon request
- Health Product Declaration (HPD) provided u
- VOC F



 ${}^* For more information visit www.emser.com. Always consult a professional for proper usage and installation.\\$ 

The Building Blocks™ Metal line strikes a harmonious balance between industrial chic and modern luxury. The rich colors are reminiscent of iron, bronze and steel and provide sophisticated elegance to any application. This porcelain tile is sure to bring any room to life.

### BUILDING BLOCKS™ METAL

Glazed Porcelain













White



Sand



Gray

Faces Finish		40 Matte					
Edge Grout Joint	Rectified 3/16"						
Recommendation  Testing	Abrasion Resistance C1027	Breaking Strength	Chemical Resistance C650	Water Absorption C373	DCOF ANSI A137.1	Scratch Hardness MOHS	Shade Variation Rating
Testing							

Product and Installation Details | ANSI A108.02 Section 4.3.8.2 - For running bond/brick joing patterns utilizing tiles (square or rectangular) where the side being offset is greater than 18" (nominal dimension), the running bond offset will be a maximum of 33% unless otherwise specified by the tile manufacturer. If an offset greater than 33% is specified, specifier and owner must approve mock-up and lippage.





- Red List Free
  - alth Product Declaration (HPD) provided upon request
- Product Packaging is 100% recyclable



The Building Blocks™ Wood line provides the warmth and sophistication of wood in a durable porcelain tile. Designed to blend perfectly with other Building Blocks™ products, this line provides a stylized re-creation of natural elements that create a harmonious blend of textures and sizes.

# BUILDING BLOCKS™ WOOD | OAK

Glazed Porcelain



FLOOR / WALL

RESIDENTIAL

INDOOR

OUTDOOR



Black



Navy



Charcoal



Silver



Ivory

Sizes	8 7.74	'"×47" 4"×46.85"					
Thickness	1	Omm					
Faces	36						
Finish	Matte						
Edge	Rectified						
Grout Joint Recommendation	,	3/16"					
Testing	Abrasion Resistance C1027	Breaking Strength C648	Chemical Resistance C650	Water Absorption C373	DCOF ANSI A137.1	Scratch Hardness MOHS	Shade Variation Rating
Results*	II	>700 lbf	Resistant	<0.50%	>0.50	7	V <sub>2</sub>

Product and Installation Details | ANSI A108.02 Section 4.3.8.2 - For running bond/brick joing patterns utilizing tiles (square or rectangular) where the side being offset is greater than 18" (nominal dimension), the running bond offset will be a maximum of 33% unless otherwise specified by the tile manufacturer. If an offset greater than 33% is specified, specifier and owner must approve mock-up and lippage.







Yakedo™ replicates the sophisticated aesthetic of burnt cedar in a durable glazed porcelain plank tile. Based on the Shou Sugi Ban technique, or slight burning before installation, the worn textures create a certain dimension and strength. The way in which it reflects light from its crackled texture brings sophisticated movement and visual intrigue to interiors.

### BUILDING BLOCKS™ WOOD | YAKEDO™

Glazed Body Match Porcelain





Denali



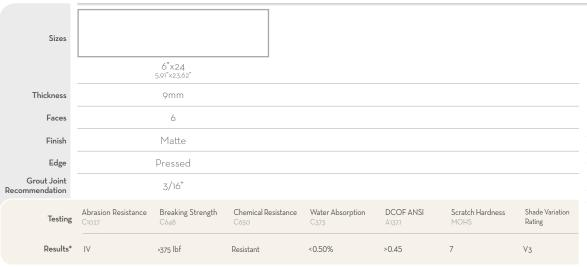
Sequoia



Yosemite



Zion



Product and Installation Details | ANSI A108.02 Section 4.3.8.2 - For running bond/brick joing patterns utilizing tiles (square or rectangular) where the side being offset is greater than 18" (nominal dimension), the running bond offset will be a maximum of 35% unless otherwise specified by the tile manufacturer. If an offset greater than 33% is specified, specifier and owner must approve mock-up and lippage.





- Red List Free
- . uct Declaration (HPD) provided upon request
- Product Packaging is 100% recyclable

Cabin™ beautifully replicates the subtle look of wood in durable glazed porcelain tile. Offered in neutral earthy colors to compliment your space.



















Shore Coast Ocean

### Mosaics



Sizes	17"×17" 17.26"×17.26"	13"×13" 12.99"×12.99"	12"x24"	13"x13" Mesh	3"x12" Floor SBN		
Thickness	9mm	8mm	Check Website	7.7mm	Check Web	site	
Faces	20	20	Check Website	N/A	N/A		
Finish	Matte	Matte	Matte	Matte	Matte		
Edge	Pressed	Pressed	Pressed	Cut	Cut/Round	led	
Grout Joint Recommendation	3/16"	3/16"	3/16"	3/16"	3/16"		
Testing	Abrasion Resistance C1027	Breaking Strength C648	Chemical Resistance C650	Water Absorption C373	DCOF ANSI A137.1	Scratch Hardness MOHS	Shade Variation Rating
Results*	III	>250 lbf	Resistant	>7.0%	<0.42	7	V2



- Sustainability Attributes

  Red List Free

  Health Product Declaration (HPD) provided upon request
  Product Packaging is 100% recyclable

Cabo™ features crackled, subtle movement to emulate the details of natural travertine. Colors of warm and cool neutrals reflect a relaxed, coastal feel. Varied tile sizes invite a range of applications.





CASSERO II™ 4 Colors | 2 Sizes





COMMERCIA



OUTDOOR





White

10





Moka Black

Sizes	24"×47" 23.62*×47.24"		×24" ×23.62"	3"x Floor	12"			
Thickness	10mm		mm	100r				
Faces	4	1	16	N,	/A			
Finish	Matte	Ma	atte	Ma	tte			
Edge	Rectified	Rec	tified	Rect	ified			
Grout Joint commendation	3/16"	3/	16"	3/1	16"			
Testing	Abrasion Resistance C1027	Breaking Strength C648	Chemical Re	esistance	Water Absorption C373	DCOF ANSI A137.1	Scratch Hardness MOHS	Shade Variation Rating
Results*	IV	>450 lbf	Resistant		<0.5%	>0.55	6	V2

Product and Installation Details | ANSI A108.02 Section 4.3.8.2 - For running bond/brick joing patterns utilizing tiles (square or rectangular) where the side being offset is greater than 18' (nominal dimension), the running bond offset will be a maximum of 33% unless otherwise specified by the tile manufacturer. If an offset greater than 33% is specified, specifier and owner must approve mock-up and lippage.



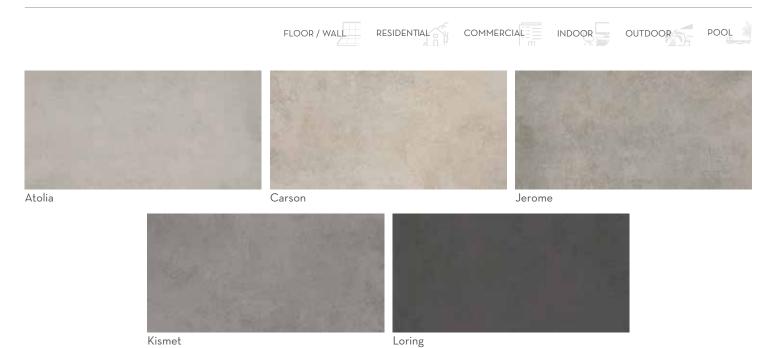
- Red List Free
  - roduct Declaration (HPD) provided upon request
- Product Packaging is 100% recyclable
- \*For more information visit www.emser.com. Always consult a professional for proper usage and installation.

Cassero  $\Pi^{\mathsf{TM}}$  offers a rustic and refined concrete linear texture in glazed porcelain. The matte finish is offered in colors complementing each other and is suitable for interior and exterior applications.


### CASSERO II™

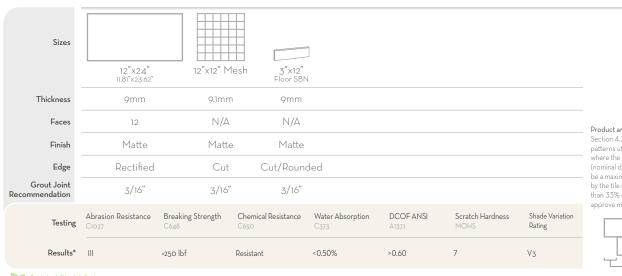
Glazed Porcelain





### Mosaics





Product and Installation Details | ANSI A108.02 Section 4.3.8.2 - For running bond/brick joing patterns utilizing tiles (square or rectangular) where the side being offset is greater than 18" (nominal dimension), the running bond offset will be a maximum of 33% unless otherwise specified by the tile manufacturer. If an offset greater than 33% is specified, specifier and owner must approve mock-up and lippage.





- Ded List Free
- Health Product Declaration (HPD) provided upon request
- Product Packaging is 100% recyclable
- VOC Free
- 0% Pre- and Post-Consumer
- \*For more information visit www.emser.com. Always consult a professional for proper usage and installation.



# CHIADO II™ Glazed Porcelain







Era Memoir



Record

### Mosaics



Era	Memoir	Record

Results*	IV	≥850 lbf	Resistant	<u>&lt;</u> 0.5%	<u>&gt;</u> 0.60	7	V <sub>2</sub>
Testing	Abrasion Resistance	Breaking Strength C648	Chemical Resistance C650	Water Absorption C373	DCOF ANSI A137.1	Scratch Hardness MOHS	Shade Variation Rating
Grout Joint Recommendation	3/16"	3	5/16"	3/16"			
Edge	Pressed	(	Cut Cu	t/Rounded			
Finish	Matte	M	1atte	Matte			
Faces	16		N/A	N/A			
Thickness	9.8mm	9.8	8mm	9.8mm			
Sizes	12"×24" 11.81"×23.62"		2" Mesh y"x11.69"	3"x24" Floor SBN			

Product and Installation Details | ANSI A108.02 Section 4.3.8.2 - For running bond/brick joing patterns utilizing tiles (square or rectangular) where the side being offset is greater than 18" (nominal dimension), the running bond offset will be a maximum of 33% unless otherwise specified by the tile manufacturer. If an offset greater than 33% is specified, specifier and owner must approve mock-up and lippage.

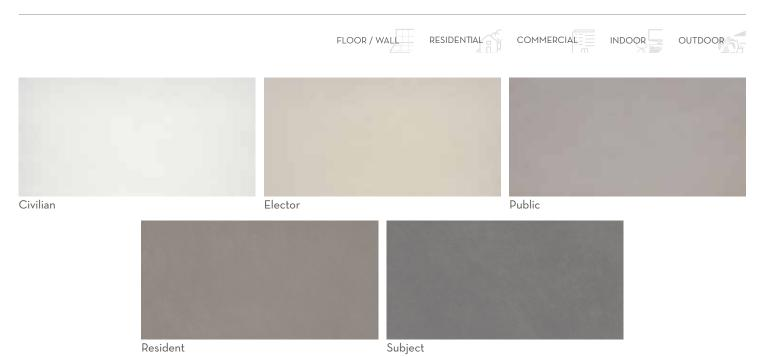




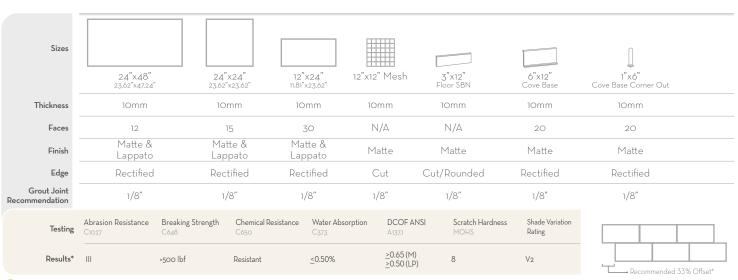
Chronicle  $^{\text{TM}}$  is inspired by the universal luxury of veincut marble. Light-toned colors with high-definition variation complement any decor. Era and Memoir colors are available in a polished finish in our Archive  $^{\text{TM}}$  series.

## CHRONICLE™ Glazed Porcelain





# Mosaics Civilian Elector Public Resident Subject





Red List Free

- 000
- Product Packaging is 100% recyclable

In a return to form, Citizen™ embraces large format tiles and complementary mosaics. The timelessly classic concrete look is expressed through subtle brushed color variations of tans and grays. Visually arresting, Citizen™ achieves an unencumbered chic aesthetic on floors, walls, and a wide array of surfaces.

# CITIZEN™ Glazed Body Match Porcelain
















Ash Cream





Gray Taupe









Ash	Cream	Taupe	Gra

6	C1027	C648	C650	C <sub>373</sub>	A137.1		кашқ
Testing	Abrasion Resistance		Chemical Resistance	Water Absorption	DCOF ANSI	Scratch Hardness	Shade Variation Rating
Grout Joint Recommendation	3/16"	3/16"	3/16"				
Edge	Pressed	Cut	Cut/Round	ded			
Finish	Matte	Matte	Matte				
Faces	12	N/A	N/A				
Thickness	10.5mm	10.3mn	n 10.5mm				
Sizes	12"x24" 11.81°x23.62"	12"x12" M 11.82"x11.82		]			

Product and Installation Details | ANSI A108.02 Section 4.3.6.2 - For running bond/brick joing patterns utilizing tiles (square or rectangular) where the side being offset is greater than 18' (nominal dimension), the running bond offset will be a maximum of 33% unless otherwise specified by the tile manufacturer. If an offset greater than 33% is specified, specifier and owner must approve mock-up and lippage.





 ${}^*\!For more information visit www.emser.com. Always consult a professional for proper usage and installation.$ 

Ciudad<sup>™</sup> recreates the look of natural stone in ceramic tile using high-definition printing. Its pattern variation from tile to tile is due to it's striking graphic imaging, which adds a contemporary statement to any application.





2 Colors | 7 Sizes  $\mathsf{CONTESSA}^{\scriptscriptstyle\mathsf{TM}}$ 








Oro Dama

### Mosaics







Sizes	24"X24" 23.82*x23.82*	23"x23" 23.43'x23.43"	18"x18"	13"x13" 12.99"x12.99"	12"x24" 11.81"x23,62"	11"x23" 11.42"x23.23"	3"x6" 2.95"x5.91"	13"x13" Mesh 12.60"x12.60"	Herringbone Mesh	3"x13" Floor SBN	3"X11" Floor SBN
Thickness	10mm	10mm	8.6mm	7.8mm	9mm	10mm	9-10mm	8.3mm	8.3mm	8.3mm	9.5mm
Faces	10	10	9	10	20	20	>100	N/A	N/A	N/A	N/A
Finish	Matte	Polished	Matte	Matte	Matte	Polished	Matte & Polished	Matte	Matte	Matte	Polished
Edge	Pressed	Rectified	Pressed	Pressed	Pressed	Rectified	Rectified	Cut	Cut	Rectified	Rectified
Grout Joint Recommendation	3/16"	3/16"	3/16"	3/16"	3/16"	3/16"	3/16"	5/32"	3/16"	3/16"	3/16"
Testing	Abrasion Resista	Breaking St C648	rength Chemic C650	al Resistance	Water Absorption C373	DCOF ANSI A137.1	Scratch Hardne MOHS	Shade Variation	on		
Results*	IV	>350 lbf	Resistan	t	<0.5%	>0.50	7	V2	-	Recommend	ed 33% Offset*



Pure, simple, relaxing, Contessa™ is a true jewel adding timeless style to any space. Inspired by the exquisite veining in marble, this line is offered in multiple sizes

## CONTESSA™ Glazed Porcelain







Bianco Octagon Gray



Octagon Chocolate







Scored Tile

- Pre-scoring provides a consistent design and easy installation.
- Apply grout directly over the scored tile lines. Fusion Pro grout is recommended.
- Scored lines have a grout width of 1/16".
- Gives the impression of a 9"x9" tile install.
- Great for walls and backsplash applications!

The style and name of Cortijo™ is derived from courtyards in the south of Spain. The unique scored design of this 18x18 ceramic floor and wall tile provides the illusion of multiple tiles, but installs with the ease of one. The cool color tone and hexagon styling fits well with both traditional and contemporary designs.



















Crystal





Steel Charcoal









Crystal Ecru Steel Charcoal

Sizes	24"x24" 23.62°x23.62°	12"x24" 11.81"x23.62"	13"x13" Mesh	3"X12" Floor SBN			
Thickness	9.8mm	9.8mm	7.2mm	9.8mm			
Faces	5	10	N/A	N/A			
Finish	Matte	Matte	Matte	Matte			
Edge	Pressed	Pressed	Cut	Cut/Rounded			
Grout Joint Recommendation	3/16"	3/16"	3/16"	3/16"			
Testing	Abrasion Resistance C1027	Breaking Strength C648	Chemical Resistance C650	Water Absorption C373	DCOF ANSI A137.1	Scratch Hardness MOHS	Shade Variation Rating

<0.50%

<u>></u>0.60

Resistant

Product and Installation Details | ANSI A108.02 Section 4.3.8.2 - For running bond/brick joing patterns utilizing tiles (square or rectangular) where the side being offset is greater than 18" (nominal dimension), the running bond offset will be a maximum of 35% unless otherwise specified by the tile manufacturer. If an offset greater than 33% is specified, specifier and owner must approve mock-up and lippage.





Results\* |V

- Red List Fre
- ovided upon request

≥250 lbf

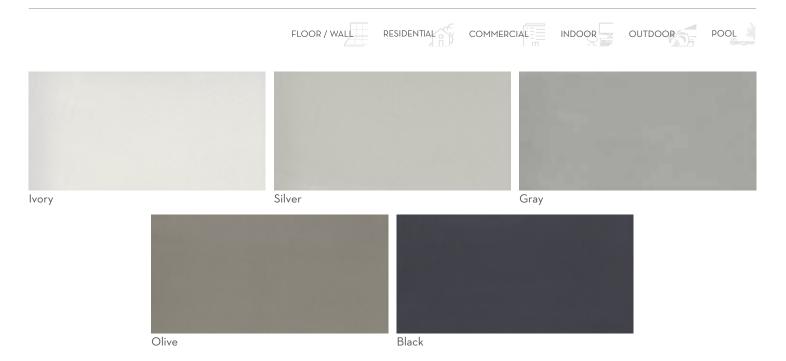
- Health Product Declaration (HPD) provided upor
- Product Packaging is 100% recyclable

Cosmopolitan<sup>™</sup> is an artful recreation of brushed concrete. Rich colors elevate urban living with modern sensibility. An approachable matte finish allows the collection to complement a range of aesthetics.


## COSMOPOLITAN™

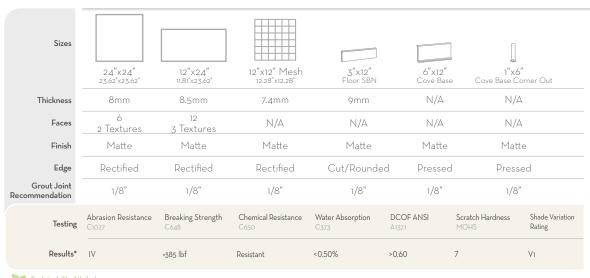
Glazed Porcelain





### Mosaics





Product and Installation Details | ANSI A108.02 Section 4.3.8.2 - For running bond/brick joing patterns utilizing tiles (square or rectangular) where the side being offset is greater than 18" (nominal dimension), the running bond offset will be a maximum of 33% unless otherwise specified by the tile manufacturer. If an offset greater than 33% is specified, specifier and owner must approve mock-up and lippage.





- Red List Free
  - Health Product Declaration (HPD) provided upon request
- Product Packaging is 100% recyclable

Council  $^{\text{IM}}$  offers a modern and fashionable approach to floor and wall applications. With a nod to leather, this series is available in five cool tones that were designed to mix and match to create stunning environments.

# COUNCIL<sup>TM</sup> Glazed Porcelain





Sustainability Attributes

Testing

Results\*

- Red List Free
  - Health Product Declaration (HPD) provided upon request

Abrasion Resistance

Product Packaging is 100% recyclable

Resistant

Chemical Resistance

Water Absorption

<0.50%

DCOF ANSI

>0.50

Scratch Hardness

Shade Variation

• Recommended 33% Offset\*

Rating

٧з

\*For more information visit www.emser.com. Always consult a professional for proper usage and installation.

Breaking Strength

>450 lbf

 $\mathsf{Daroca}^\mathsf{TM}$  brings the warmth of nature into a modern porcelain tile. Inspired by the look of travertine in warm and cool tones,  $\mathsf{Daroca}^\mathsf{TM}$  is ideal for any application.



















Astoria

Harlem



Soho

Mosaics







Astoria

Harlem

Soho

Tribeca

Sizes	12"x24" 12.01'x24.02"		"x36" "x36.02"	12"x12" Mesh	3"x12" Floor SBN		
Thickness	8.2mm	9.	2mm	7.8mm	8.2mm		
Faces	12		12	12	12		
Finish	Matte	Matte		Matte	Matte		
Edge	Pressed	Pre	essed	Rectified	Cut/Rounded		
Grout Joint Recommendation	3/16"	3	5/16"	3/16"	3/16"		
Testing	Abrasion Resistance C1027	Breaking Strength C648	Chemical Resistance C650	Water Absorption C373	DCOF ANSI A137.1	Scratch Hardness MOHS	Shade Variation Rating
Results*	IV	>325 lbf	Resistant	<0.50%	>0.42	7	V2

Product and Installation Details | ANSI A108.02 Section 4.3.8.2 - For running bond/brick joing patterns utilizing tiles (square or rectangular) where the side being offset is greater than 18" (nominal dimension), the running bond offset will be a maximum of 33% unless otherwise specified by the tile manufacturer. If an offset greater than 33% is specified, specifier and owner must approve mock-up and lippage.





- Ded List Ere
  - Health Product Declaration (HPD) provided upon request
- Product Packaging is 100% recyclable
- VOC Free
- 40% Pre-Consumer



Denova<sup>™</sup> replicates the look of concrete with cool tones and a brushed linear texture. Available in four colors.

## DENOVA<sup>TM</sup> Glazed Porcelain


















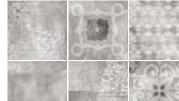




Diagram

Portrait

Art







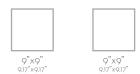




Art has 18 patterns, intended for random installations or accent pieces.

Sizes

Art Faces



Thickness

8.5mm 8.5mm

1

Faces Finish

Edge

Testing

Results\*

Matte Matte
Pressed Pressed

Grout Joint Recommendation

IV	≥700 lbf	Resistant	<u>&lt;</u> 0.50%	<u>&gt;</u> 0.60	7	V1
Abrasion Resistance C1027	Breaking Strength C648	Chemical Resistance C650	Water Absorption C373	DCOF ANSI A137.1	Scratch Hardness MOHS	Shade Variation Rating
1/8"	1/8"					



- Red List Free
- (HPD) provided upon request
- Product Packaging is 100% recyclable
- VOC Free

18 (Art)

Design<sup>™</sup> is an eclectic collection of unique patterns from a distressed look with a contemporary flair to geometric patterns, offering a wide range of solutions for any space.

# DESIGN<sup>TM</sup> Glazed Porcelain




















Bukhara Orcha





Rajmata Pattern







Bukhara Orcha Rajmata

Sizes	12"x23" 11.60"x23.43"		112" Mesh 65"x11.65"	3"x12" Floor SBN			
Thickness	10mm 1		10mm	10mm			
Faces	18		N/A	N/A			
Finish	Matte/Textur	ed Matt	e/Textured	Matte/Textured			
Edge	Rectified		Cut	Cut/Rounded			
Grout Joint Recommendation	1/8"		5/64"	5/64"			
Testing	Abrasion Resistance C1027	Breaking Strength C648	Chemical Resistance C650	Water Absorption C373	DCOF ANSI A137.1	Scratch Hardness MOHS	Shade Variation Rating
Results*	٧	≥500 lbf	Resistant	<u>&lt;</u> 0.50%	<u>&gt;</u> 0.45	9	Vı

Product and Installation Details | ANSI A108.02 Section 4.3.8.2 - For running bond/brick joing patterns utilizing tiles (square or rectangular) where the side being offset is greater than 18" (nominal dimension), the running bond offset will be a maximum of 33% unless otherwise specified by the tile manufacturer. If an offset greater than 33% is specified, specifier and owner must approve mock-up and lippage.





- Ded List Eres
- Health Product Declaration (HPD) provided upon request
- Product Packaging is 100% recyclable
- VOC Free
- Recycled Content >8% Pre-Consumer



Dunham $^{\mathsf{TM}}$  is inspired by the timeless look of Italian menswear. Dashing linear pattern brings geometric movement, while neutral, textured designs serve minimalist styles.

## DUNHAM™ Glazed Porcelain

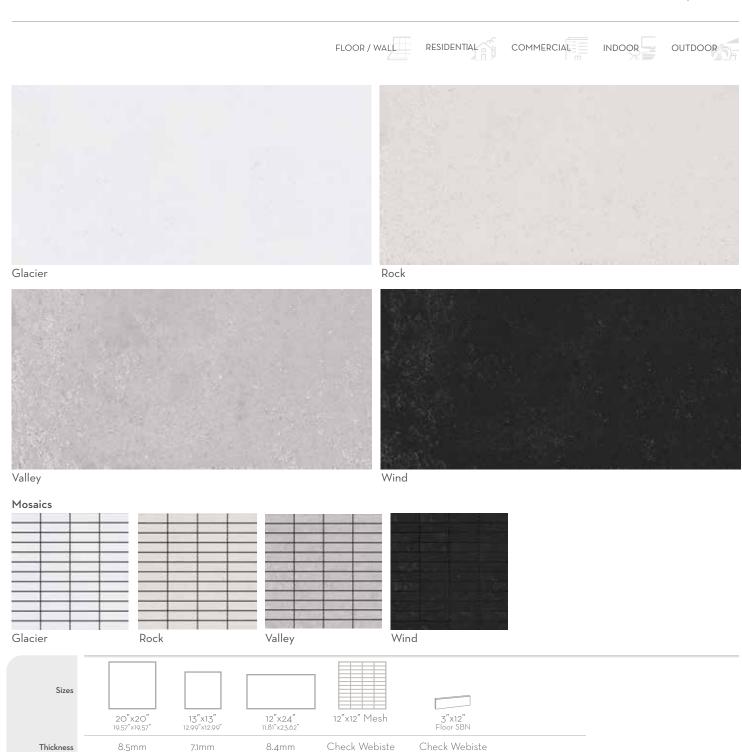


Product and Installation Details | ANSI A108.02 Section 4.3.8.2 - For running bond/brick joing patterns utilizing tiles (square or rectangular) where the side being offset is greater than 18" (nominal dimension), the running bond offset will be a maximum of 33% unless otherwise specified

by the tile manufacturer. If an offset greater than 33% is specified, specifier and owner must

• Recommended 33% Offset\*

approve mock-up and lippage.





Faces

Finish

Edge

Testing

Results\*

**Grout Joint** 

Recommendation

16

Matte

Pressed

3/16"

Abrasion Resistance

16

Matte

Pressed

3/16"

Chemical Resistance

N/A

Matte

 $\operatorname{Cut}$ 

Check Webiste

Water Absorption

<0.50%

N/A

Matte

 $\mathsf{Cut}$ 

Check Webiste

DCOF ANSI

>0.55

Scratch Hardness

Shade Variation

Rating

V2

>250 lbf (13x13)

20

Matte

Pressed


3/16"

>350 lbf (12x24, 20x20) Resistant

Breaking Strength

Earthy hues in both cool and warm tones, like those available from Erosion™ porcelain tile collection, remain the standard in interiors and exteriors. Their aesthetic appeal, coupled with the durability of tile, makes for a strong foundation in design. Available in three sizes and four colors, Erosion features the beauty found in nature.

### EROSION™ Glazed Porcelain

















Alley

Pass

Trail

#### Mosaics









Alley

Hall

Pass

Trail

<u>></u>0.60

Sizes	17"×35" 17.40"×35.01"	12"x24" 11.81"x25.62"	11"x23" 1 11.42*x23.23*	2"x12" Mesh	3"x12" (M) Floor SBN	3"x11" (P) Floor SBN	
Thickness	11mm	9.8mm	10mm	9.8mm	9.5mm	10mm	
Faces	5	16	16	N/A	N/A	N/A	
Finish	Matte	Matte	Polished	Matte	Matte	Polished	
Edge	Rectified	Pressed	Rectified	Cut	Cut/Rounded	Cut/Rounded	
Grout Joint Recommendation	3/16"	3/16"	3/16"	3/16"	3/16"	3/16"	
Testing	Abrasion Resistance C1027	Breaking Strength Chemical Res C648 C650	istance Water Absorption	n DCOF AN	S Scratch Hard MOHS	dness Shade Variation Rating	

<0.50%

Resistant

Product and Installation Details | ANSI A108.02 Section 4.3.8.2 - For running bond/brick joing patterns utilizing tiles (square or rectangular) where the side being offset is greater than 18" (nominal dimension), the running bond offset will be a maximum of 35% unless otherwise specified by the tile manufacturer. If an offset greater than 33% is specified, specifier and owner must approve mock-up and lippage.





Results\* |||

>600 lbf

Esplanade<sup>™</sup> embodies the earthy aesthetic of travertine in a durable porcelain tile. Nuanced color variation lends a natural aesthetic. Large format and mosaic tiles allow for a range of design applications.

#### ESPLANADE™

Glazed Porcelain





RESIDENTIAL

COMMERCIAL

INDOOR

OUTDOOR



Grigio





Bianco

Cafe



Chiara

Mosaics











Bianco

Cafe


Chiara

Grigio

Noce

Sizes	12"x24" 11.80°x23,60	13"X1	3" Mesh 9"x12.69"	3 Flo	"x12" or SBN			
Thickness	9.8mm	3	3mm	9.	8mm			
Faces	Faces 8		N/A	1	N/A			
Finish	Matte	<u> </u>	1atte	$\triangleright$	1atte			
Edge	Pressed		Cut	Cut/F	Rounded			
Grout Joint Recommendation	3/16"	3	3/16"	3	5/16"			
Testing	Abrasion Resistance C1027	Breaking Strength C648	Chemical Re	esistance	Water Absorption C373	DCOF ANSI A137.1	Scratch Hardness MOHS	Shade Variation Rating
Results*	V	<u>≥</u> 350 lbf	Resistant		<u>&lt;</u> 0.50%	>0.42	7	V3

Product and Installation Details | ANSI A108.02 Section 4.3.8.2 - For running bond/brick joing patterns utilizing tiles (square or rectangular) where the side being offset is greater than 18" (nominal dimension), the running bond offset will be a maximum of 33% unless otherwise specified by the tile manufacturer. If an offset greater than 33% is specified, specifier and owner must approve mock-up and lippage.





Red List Free

- quest
- Product Packaging is 100% recyclable

Eurasia  $^{\text{TM}}$  interprets the dramatic design statement of imported stone through striking graphic imagery. Layered segments of tonal neutrals bring visual depth and flair. A timeless color palette allows for a range of applications.

## EURASIA<sup>TM</sup> Glazed Porcelain



RESIDENTIAL

COMMERCIAL





Lazio White





Onix White



Product and Installation Details | ANSI A108.02 Section 4.3.8.2 - For running bond/brick joing patterns utilizing tiles (square or rectangular) where the side being offset is greater than 18" (nominal dimension), the running bond offset will be a maximum of 33% unless otherwise specified by the tile manufacturer. If an offset greater than 33% is specified, specifier and owner must approve mock-up and lippage.







The flexibility of Expanse<sup>™</sup> gives an elegant look to surfaces for commercial and residential interior and exterior installations. This beautiful and unique large format tile offers a seamless look to floors and walls.

### EXPANSE™ Glazed & Thin Tile Porcelain



LARGE FORMAT

FLOOR / WALL

RESIDENTIAL

COMMERCIAL





Network Gray



Network Silver



Network Taupe



Network White



Hangar Ash



Hangar Smoke

Results*	1	≥250 lbf	Resistant	<u>&lt;</u> 0.50%	M≥.60 P < .42	6	V1 - V2	
Testing	Deep Abrasion Resistance C1243	Breaking Strength C648	Chemical Resistance C650	Water Absorption C373	DCOF ANSI A137.1	Scratch Hardness MOHS	Shade Variation Rating	
Grout Joint Recommendation		1/8"	1/8"	1/8"				
Edge	Re	ectified	Rectifi	ied				
Finish	Matte		Matt	Matte				
Faces	3		2					
Thickness	6mm (Network)		7mm (Hang					
Sizes		3"×126" <sub>31</sub> "×125,91"	63"x12 62.91'x12!	6" 5.91"				

Product and Installation Details | ANSI A108.02 Section 4.3.8.2 - For running bond/brick joing patterns utilizing tiles (square or rectangular) where the side being offset is greater than 18" (nominal dimension), the running bond offset will be a maximum of 35% unless otherwise specified by the tile manufacturer. If an offset greater than 35% is specified, specifier and owner must approve mock-up and lippage.





- Ded List Eres
- Health Product Declaration (HPD) provided upon request
- Product Packaging is 100% recyclable
- VOC Free
- Recycled content varies by color, please check website for undated information.



The flexibility of Expanse  $^{\!\scriptscriptstyle\mathsf{TM}}$  gives an elegant look to surfaces for commercial and residential interior and exterior installations. This beautiful and unique large format tile offers a seamless look to floors and walls.

#### EXPANSE™ Glazed & Thin Tile Porcelain



RESIDENTIAL

COMMERCIAL

INDOOR

OUTDOOR





Milan



Barcelona

Mosaics









Milan London

Barcelona

Paris

Paris





Pressed



 $\mathsf{Cut}$ 

3/16"

Thickness	
Faces	
Finish	
Edge	

9mm	8mm
18	N/A
Matte	Matte

Grout Joint
Recommendation 3/16"

Testing	Abrasion Resistance	Breaking Strength	Chemical Resistance	Water Absorption	DCOF ANSI	Scratch Hardness	Shade Variation
	C1027	C648	C650	C373	A137.1	MOHS	Rating
Results*	IV	≥300 lbf	Resistant	<u>&lt;</u> 0.50%	<u>&gt;</u> 0.60	7	V <sub>2</sub>

Product and Installation Details | ANSI A108.02 Section 4.3.8.2 - For running bond/brick joing patterns utilizing tiles (square or rectangular) where the side being offset is greater than 18" (nominal dimension), the running bond offset will be a maximum of 35% unless otherwise specified by the tile manufacturer. If an offset greater than 33% is specified, specifier and owner must approve mock-up and lippage.



- Red List Fre
- Health Product Declaration (HPD) provided upon request
- Product Packaging is 100% recyclable
- VOC Free
- Recycled Content 0% Pre-Consumer
- ${}^*\!For \,more \,information \,visit \,www.emser.com. \,Always \,consult\,a\,professional\,for\,proper\,usage\,and\,installation.$

Sustainability Attributes

Explorer  $^{\text{TM}}$  is an artful blend of reclaimed wood and natural stone for an urban aesthetic. High-definition printing pairs wood striations with stone veining in soft, alluring neutrals.

## EXPLORER™ Glazed Porcelain



RESIDENTIAL

COMMERCIAL










V1

Gray

#### Mosaics







			The second second second
White	lvory	Gray	Taupe

Sizes	12"×24" 11.81"×23.62"	12"x12" Mes 11.81"x11.81"	h 3"x12" Floor SBN				
Thickness	10mm	10mm	10.5mm				
Faces	18	N/A	N/A				
Finish	Matte	Matte	Matte				
Edge	Pressed	Cut	Cut/Rounded	1			
Grout Joint Recommendation	1/8"	5/64"	1/8"				
Testing	Abrasion Resistance	Breaking Strength C648	Chemical Resistance C650	Water Absorption C373	DCOF ANSI A137.1	Scratch Hardness	Shade Variation Rating

<u><</u>0.50%

<u>></u>0.45

Product and Installation Details | ANSI A108.02 Section 4.3.8.2 - For running bond/brick joing patterns utilizing tiles (square or rectangular) where the side being offset is greater than 18" (nominal dimension), the running bond offset will be a maximum of 35% unless otherwise specified by the tile manufacturer. If an offset greater than 33% is specified, specifier and owner must approve mock-up and lippage.





Results\* |||

- Red List Free
  - duct Declaration (HPD) provided upon request
- Product Packaging is 100% recyclable



Resistant



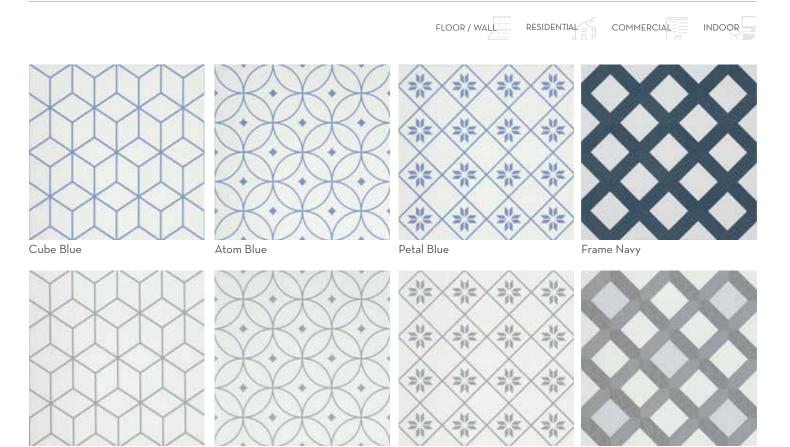
≥250 lbf

Facade<sup>™</sup> combines the intricate look of canvas and plaster into a beautiful glazed porcelain tile. Available in multiple colors and coordinating mosaics, this series is sure to add character to any space.

# FACADE™ Glazed Body Match Porcelain



Frame Gray



Petal Gray

Sizes	10"x10" 984"x9.84"						
Thickness	8.5mm						
Faces	1						
Finish	Matte						
Edge	Pressed						
Grout Joint Recommendation	3/16"						
Testing	Abrasion Resistance C1027	Breaking Strength C648	Chemical Resistance C650	Water Absorption C373	DCOF ANSI A137.1	Scratch Hardness MOHS	Shade Variation Rating
Results*	IV	>400 lbf	Resistant	<u>&lt;</u> 0.50%	<u>&gt;</u> 0.42	6	V2



Red List Free

Cube Gray

VOC Fre

Atom Gray

- Health Product Declaration (HPD) provided upon reque
- Product Packaging is 100% recyclable

Geometry  $^{\text{\tiny M}}$  takes design to a whole new level. The modern, retro flare look of Geometry  $^{\text{\tiny M}}$  provides an element of uniqueness not found in most tiles. The raised pattern adds interest and character and will transcend any application.

## GEOMETRY<sup>TM</sup> Glazed Porcelain





RESIDENTIAL

COMMERCIAL

INDOOR

OUTDOOR





Khafre

Menkaure





Pharaoh


Sphinx

#### Mosaics









Khafre

Menkaure

Pharaoh

Sphinx

Sizes	12"x24" 11.81*x23.62"	13"x13" Mesh 12.60"x12.60"	3"x13" Floor SBN				
Thickness	9mm	8mm	8mm				
Faces	10	N/A	N/A				
Finish	Matte	Matte	Matte				
Edge	Pressed	Cut	Cut/Rounded				
Grout Joint Recommendation	3/16"	3/16"	3/16"				
Testing	Abrasion Resistance C1027	Breaking Strength C648	Chemical Resistance C650	Water Absorption C373	DCOF ANSI A137.1	Scratch Hardness MOHS	Shade Variation Rating
Results*	III	>400 lbf	Resistant	<0.50%	>0.55	7	V <sub>2</sub>

Product and Installation Details | ANSI A108.02 Section 4.3.8.2 - For running bond/brick joing patterns utilizing tiles (square or rectangular) where the side being offset is greater than 18" (nominal dimension), the running bond offset will be a maximum of 33% unless otherwise specified by the tile manufacturer. If an offset greater than 33% is specified, specifier and owner must approve mock-up and lippage.





- Ded List Eres
- Health Product Declaration (HPD) provided upon request
- Product Packaging is 100% recyclable
- VOC Free
- Recycled Content 0% Pre-Consumer
- \*For more information visit www.emser.com. Always consult a professional for proper usage and installation.

Giza<sup>™</sup> presents the intriguing appeal of travertine in a durable glazed porcelain tile. Soft tones along with coordinating mosaics create an elegant look.



LARGE FORMAT


FLOOR / WALL

RESIDENTIAL

COMMERCIAL










Ash

Smoke



Coal

Mosaics





Ash

Smoke

Coal

Sizes	63"x126" 62.85"x125.79'	23"×47 23.46"×47.0		12"x12" Mesh	3"X12" Floor SBN	6"x12" Cove Base	1"x6" Corner
Thickness	7mm	7mm	9mm	9mm 9mm			
Faces	2	10	20	N/A	N/A	N/A	N/A
Finish	Finish Matte		Matte	Matte	Matte Matte Matte		Matte
Edge	Rectified	Rectifie	d Rectified	Cut	Cut Cut/Rounded Pressed		Pressed
Grout Joint Recommendation	1/8"	1/8"	1/8"	5/64"	5/64"	5/64"	5/64"
Testing	Abrasion Resistance C1027	Breaking Strength C648	Chemical Resistance C650	Water Absorption C373	DCOF ANSI A137.1	Scratch Hardness MOHS	Shade Variation Rating
Results*	٧	≥300 lbf	Resistant	>0.50%	<u>&gt;</u> 0.50	7	V2

Product and Installation Details | ANSI A108.02 Section 4.3.8.2 - For running bond/brick joing patterns utilizing tiles (square or rectangular) where the side being offset is greater than 18" (nominal dimension), the running bond offset will be a maximum of 33% unless otherwise specified by the tile manufacturer. If an offset greater than 33% is specified, specifier and owner must approve mock-up and lippage.











Hangar $^{\mathsf{TM}}$  delivers a flexible, modern solution offered in large format and trending tile sizes. The contemporary linear look of Hangar $^{\mathsf{TM}}$  adds sophistication to residential and commercial settings.

# HANGAR<sup>TM</sup> Glazed Porcelain



RESIDENTIAL









White Silver Cream

#### Mosaics



Sizes								
	18"x18" 17.60"x17.60"	12"x12" 12.28"x12.28"	12"x12" Mesh 12.28"x12.28"	3"x12" Floor SBN				
Thickness	8.4mm	8mm	7.3mm	8.4mm				
Faces	8	8	N/A	N/A				
Finish	Matte	Matte	Matte	Matte				
Edge	Pressed	Pressed	Cut	Cut/Rounded				
Grout Joint Recommendation	3/16"	3/16"	3/16"	3/16"				
Testing	Abrasion Resistance	Breaking Strength C648	Chemical Resistano	te Water Absorption	DCOF ANSI A137.1	Scratch Hardness	Shade Variation Rating	

Testing	Abrasion Resistance	Breaking Strength	Chemical Resistance	Water Absorption	DCOF ANSI	Scratch Hardness	Shade Variation
	C1027	C648	C650	C373	A137.1	MOHS	Rating
Results*	III	>250 lbf	Resistant	>7.0%	<0.42	7	V3



- Sustainability Attributes

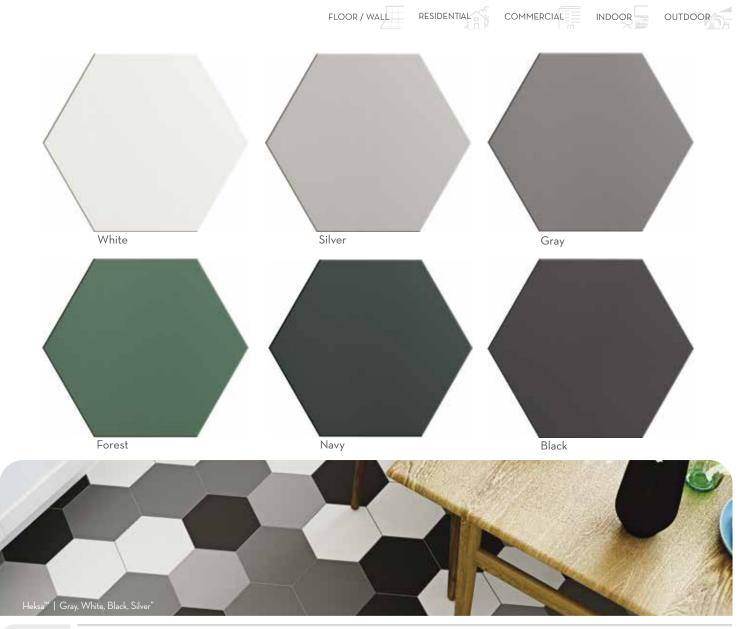
  Red List Free

  Health Product Declaration (HPD) provided upon request
  Product Packaging is 100% recyclable

Havana $^{\text{TM}}$  is an elegant and understated stone-look showcasing cool and warm neutral colors in a variety of sizes and coordinating mosaics.











- Dad List Free
- Health Product Declaration (HPD) provided upon request
- Product Packaging is 100% recyclable
- VOC None
- Recycled Content >30%
  - Pre-Consumer

Heksa<sup>™</sup> porcelain tile features the distinct and chic geometric hexagon, as timeless as it is efficient in design. The iconic honeycomb pattern adds edge when creating unique designs, versatile for any room. Heksa colors include six options, as varied as tried-and-true neutrals and a pop of color with green and navy.

HEKSA<sup>TM</sup>
Glazed Porcelain



RESIDENTIAL

COMMERCIAL

INDOOR





Beige



Taupe



Oak



Blue

Sizes							
		8"x47" 7.83"x47.01"					
Thickness		9mm					
Faces		8					
Finish		Matte					
Edge		Rectified					
Grout Joint Recommendation		1/16"					
Testing	Abrasion Resistance C1027	Breaking Strength C648	Chemical Resistance C650	Water Absorption C <sub>373</sub>	DCOF ANSI A137.1	Scratch Hardness MOHS	Shade Variation Rating
Results*	Check Website	Check Website	Resistant	Check Website	>0.65	6	V3
Sustainability Att	at a						

Product and Installation Details | ANSI A108.02 Section 4.3.8.2 - For running bond/brick joing patterns utilizing tiles (square or rectangular) where the side being offset is greater than 18" (nominal dimension), the running bond offset will be a maximum of 33% unless otherwise specified by the tile manufacturer. If an offset greater than 33% is specified, specifier and owner must approve mock-up and lippage.






- VOC Free
   Recycled Content 0% Pre & Post-Consumer



Fusing old-world glamour with contemporary rustic tones, Hollywood™ adds to the collections of distinct wood-look tile. Beige and Oak colorations recall the beautiful, classic look of aged wood, while Blue and Taupe embrace cool undertones.

### HOLLYWOOD™

Glazed Porcelain






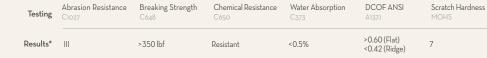












9mm

36 (Ridge Pattern)

Matte

Rectified

1/8"

Product and Installation Details | ANSI A108.02 Section 4.3.8.2 - For running bond/brick joing patterns utilizing tiles (square or rectangular) where the side being offset is greater than 18" (nominal dimension), the running bond offset will be a maximum of 33% unless otherwise specified by the tile manufacturer. If an offset greater than 33% is specified, specifier and owner must approve mock-up and lippage.

Shade Variation

Rating

V2





Thickness

Faces

Finish

Edge

**Grout Joint** 

Recommendation

- Red List Free
- Health Product Declaration (HPD) provided upon request

9mm

18

Matte

Rectified

1/8"

- Product Packaging is 100% recyclable
- VOC Free
- Recycled Content 9.8-39.6% Pre-Consumer and 0% Post-Consumer

Check Website

Check Website

Check Website

Check Website

Check Website

Check Website

N/A

Matte

Cut/Rounded

1/8"



The striking colorways and rich movement of Ironworx<sup>™</sup> were inspired by molten metal as it is being forged. This porcelain tile brings to life the style and sophistication of metal in an easy to maintain finish. The matching Ridge pattern adds dimension and subtle texture making Ironworx the perfect centerpiece for floors and walls.

#### IRONWORX™

Glazed Porcelain















Canton



Rue



Maison



Ville



Product and Installation Details | ANSI A108.02 Section 4.3.8.2 - For running bond/brick joing patterns utilizing tiles (square or rectangular) where the side being offset is greater than 18" (nominal dimension), the running bond offset will be a maximum of 35% unless otherwise specified by the tile manufacturer. If an offset greater than 33% is specified, specifier and owner must approve mock-up and lippage.





- Red List Free
- ded upon request
- Product Packaging is 100% recyclable

Larchmont<sup>™</sup> embodies the earthy aesthetic of natural wood in a durable porcelain tile. Warm hues create an inviting atmosphere in a traditional wood plank size.

### LARCHMONT™



RESIDENTIAL

COMMERCIAL

INDOOR

OUTDOOR





White








V2

Gray

#### Mosaics









White

Ivory

Gray

Taupe

>0.50

Sizes	12"×24" 11.81 <sup>*</sup> ×23.62"	12"X12" \\ 11.81"X11		3"X12' Floor SE	, SN			
Thickness	10mm	10mi	m	10mm	n			
Faces	24	N/A	4	N/A				
Finish	Matte	Matt	e	Matte	ė.			
Edge	Pressed	Cu	t	Cut				
Grout Joint Recommendation	1/8"	5/62	1"	5/64	,			
Testing	Abrasion Resistance	Breaking Strength C648	Chemical Res	sistance	Water Absorption C373	DCOF ANSI A137.1	Scratch Hardness MOHS	Shade Variation Rating

<0.50%

Product and Installation Details | ANSI A108.02 Section 4.3.8.2 - For running bond/brick joing patterns utilizing tiles (square or rectangular) where the side being offset is greater than 18" (nominal dimension), the running bond offset will be a maximum of 35% unless otherwise specified by the tile manufacturer. If an offset greater than 33% is specified, specifier and owner must approve mock-up and lippage.





Results\* ∣∨

- Red List Free
  - th Product Declaration (HPD) provided upon request
- Product Packaging is 100% recyclable
- VOC Free

Resistant



≥500 lbf

Inspired by the ethereal beauty of the northern lights, Latitude  $^{\text{TM}}$  is offered in four elegant, neutral colors and coordinating mosaics.





RESIDENTIAL

COMMERCIAL

INDOOR

OUTDOOR



White



Sand





Havana



Brown

Sizes		8"×47" 7.83 <sup>*</sup> ×4701"					
Thickness		9mm					
Faces		20					
Finish		Matte					
Edge		Rectified					
Grout Joint Recommendation		3/16"					
Testing	Abrasion Resistance C1027	Breaking Strength C648	Chemical Resistance C650	Water Absorption C <sub>373</sub>	DCOF ANSI A137.1	Scratch Hardness MOHS	Shade Variation Rating
Results*	III	<u>&gt;</u> 350 lbf	Resistant	<u>&lt;</u> 0.50%	<u>&gt;</u> 0.50	6	V <sub>3</sub>
Sustainability AH	4						

Product and Installation Details | ANSI A108.02 Section 4.3.8.2 - For running bond/brick joing patterns utilizing tiles (square or rectangular) where the side being offset is greater than 18" (nominal dimension), the running bond offset will be a maximum of 33% unless otherwise specified by the tile manufacturer. If an offset greater than 33% is specified, specifier and owner must approve mock-up and lippage.









Inspired by rustic wood, Legacy $^{\text{TM}}$  is a glazed porcelain series available in earthy colors and a trending plank format.





Legacy™ | Sand

RESIDENTIAL

COMMERCIAL

INDOOR

OUTDOOR





Capri



Manza

Ulivo

Sizes	23"×47 23.46°×47.	," 01"	12"x23" n.69"x23.46"	3"x12" Floor SBN			
Thickness	9mm		9mm	9mm			
Faces	Faces 8		8	N/A			
Finish	Matte	<u>,</u>	Matte	Matte			
Edge	Rectifie	ed	Rectified	Rectified			
Grout Joint Recommendation	1/8"		1/8"	1/8"			
Testing	Abrasion Resistance C1027	Breaking Strength C648	Chemical Resistance C650	Water Absorption C373	DCOF ANSI A137.1	Scratch Hardness MOHS	Shade Variation Rating
Results*	Check Website	>250 lbf	Resistant	<0.50%	>0.60	7	V <sub>3</sub>

Product and Installation Details | ANSI A108.02 Section 4.3.8.2 - For running bond/brick joing patterns utilizing tiles (square or rectangular) where the side being offset is greater than 18' (nominal dimension), the running bond offset will be a maximum of 33% unless otherwise specified by the tile manufacturer. If an offset greater than 33% is specified, specifier and owner must approve mock-up and lippage.









Named for the most modern city in the historic Tuscan region of Italy, the Livorno $^{\mathsf{TM}}$  collection of porcelain tile evokes the beauty of watercolors with its muted palette and subtle veining. Available in two sizes, it's a perfect complement for a modern design aesthetic with its nod to urban sophistication.






















White

Dust




Gray Taupe

#### Mosaics



Sizes	24"X47" 23.62"x47.24"	12"x2 11.81"x2;	.4" 5.62"	12"x12" Me		3"x12" Floor SBN			
Thickness	10mm	9mr	m	9.5mm		10mm			
Faces	5	20-2	24	N/A		N/A			
Finish	Matte	Mat	te	Matte		Matte			
Edge	Rectified	Rectif	ied	Cut	С	ut/Roun	ded		
Grout Joint Recommendation	1/8"	1/8	"	1/16"		5/64"			
Testing	Abrasion Resistance C1027	Breaking Strength C648	Chemica C650	al Resistance	Water Abs C <sub>373</sub>	orption	DCOF ANSI A137.1	Scratch Hardness MOHS	Shade Variation Rating
Results*	IV	<u>&gt;</u> 550 lbf	Resistant		<u>&lt;</u> 0.50%		<u>≥</u> 0.60	7	V <sub>2</sub>

Product and Installation Details | ANSI A108.02 Section 4.3.8.2 - For running bond/brick joing patterns utilizing tiles (square or rectangular) where the side being offset is greater than 18" (nominal dimension), the running bond offset will be a maximum of 33% unless otherwise specified by the tile manufacturer. If an offset greater than 33% is specified, specifier and owner must approve mock-up and lippage.









Milestone $^{\mathsf{T}}$  embodies the natural elements of slate produced in glazed body match porcelain. Milestone $^{\mathsf{T}}$  is offered in versatile colors and texture variations for a natural aesthetic.

#### MILESTONE™

Glazed Body Match Porcelain



FLOOR / WALL

RESIDENTIAL

COMMERCIAL

INDOOR

OUTDOOR



Hikari



Daku



Shiro



Gure



Oxford



Product and Installation Details | ANSI A108.02 Section 4.3.8.2 - For running bond/brick joing patterns utilizing tiles (square or rectangular) where the side being offset is greater than 18" (nominal dimension), the running bond offset will be a maximum of 35% unless otherwise specified by the tile manufacturer. If an offset greater than 33% is specified, specifier and owner must approve mock-up and lippage.





- Red List Fre
- Health Product Declaration (HPD) provided upon reques
- Product Packaging is 100% recyclable
- VOC Free
- Recycled Content 0%
  - ost-Consumer

Mokuzai II™ captures a timber-inspired design in a porcelain tile. Through high-definition printing, vivid detail is used to achieve appealing wood tones in large format planks.

### MOKUZAI II™

Glazed Porcelain



















Ivory

Gray



River Ivory

River Gray

#### Mosaics







Ivory

Gray

Charcoal

Sizes	23"×47" 23.43"×46.99"	12"x23 11.65"x23.4		1 1 1 3"x12" Floor SBN	Cove B	ase*	Cove Ba Corner O	
Thickness	10mm	9mm	9mm	9mm	Che Webs		Chec Websi	
Faces	21	84	N/A	N/A	N/A	7	N/A	
Finish	Matte	Matte	e Matte	Matte	Matt	te	Matte	e
Edge	Rectified	Rectifie	ed Cut	Cut/Rounde	ed Cut/Rou	ınded	Cut/Rour	nded
Grout Joint Recommendation	3/16"	3/16"	3/16"	3/16"	3/16	"	3/16"	
Testing	Abrasion Resistance C1027	Breaking Strength C648	Chemical Resistance C650	Water Absorption C373	DCOF ANSI A137.1	Scrato MOHS	ch Hardness S	Shade Variation Rating
Results*	IV	>450 lbf	Resistant	<0.50%	>0.65	9		V3

Product and Installation Details | ANSI A108.02 Section 4.3.8.2 - For running bond/brick joing patterns utilizing tiles (square or rectangular) where the side being offset is greater than 18" (nominal dimension), the running bond offset will be a maximum of 33% unless otherwise specified by the tile manufacturer. If an offset greater than 33% is specified, specifier and owner must approve mock-up and lippage.









Mood<sup>™</sup> is reminiscent of the quartzite stone from Vals, in the canton of the Grisons, Switzerland, translated into a durable porcelain tile. Offered in large scale format and trendy hues, Mood is designed for those who want to surround themselves with natural beauty.

 $MOOD^{TM}$ Glazed Porcelain



FLOOR / WALL

Cue

RESIDENTIAL

COMMERCIAL

INDOOR

OUTDOOR





Advance

Drift

Mosaic Blend



Sizes	12"x24" 11.81*x23.62"	13″x13″ Me	esh 3"x12" Floor SBN	6"x13" Cove Bas		]"x6" sse Corner Out	
Thickness	10mm	10mm	10mm	10mm		9mm	
Faces	24	N/A	N/A	N/A		N/A	
Finish	Matte	Matte	Matte	Matte	I	Matte	
Edge	Pressed	Cut	Cut/Rounde	ed Cut/Roun	ded P	ressed	
Grout Joint Recommendation	1/16"	5/64"	1/8"	1/8"		1/8"	
Testing	Abrasion Resistance C1027	Breaking Strength C648	Chemical Resistance C650	Water Absorption C373	DCOF ANSI A137.1	Scratch Hardness MOHS	Shade Variation Rating
Results*	IV	≥600 lbf	Resistant	<u>&lt;</u> 0.50%	<u>&gt;</u> 0.55	7	V <sub>2</sub>

Product and Installation Details | ANSI A108.02 Section 4.3.8.2 - For running bond/brick joing patterns utilizing tiles (square or rectangular) where the side being offset is greater than 18' (nominal dimension), the running bond offset will be a maximum of 33% unless otherwise specified by the tile manufacturer. If an offset greater than 33% is specified, specifier and owner must approve mock-up and lippage.





- Red List Free
- Health Product Declaration (HPD) provided upon reques
- Product Packaging is 100% recyclable





 $\label{eq:Motion} \text{Motion}^{\tiny{\mathsf{TM}}} \text{ recreates the look of veincut limestone in glazed porcelain using high-definition printing. Its striking graphic imaging makes any application a fashion statement.}$ 

# MOTION<sup>TM</sup> Glazed Body Match Porcelain



NETWORK™ 4 Colors | 4 Sizes

LARGE FORMAT

FLOOR / WALL

RESIDENTIAL

COMMERCIAL


INDOOR

OUTDOOR





White



Silver



Gray Taupe

Sizes	63"x126" 62.85"x125.79"	31"×31" 31.39"×31.39"	23"x47" 23.46"x47.01"	12"x23" 11.69"x23.46"	3"x12" Floor SBN	6"x13" Cove Base Cove	] 1"x6" Base Corner Out
Thickness	6mm	9mm	9mm	9mm	9mm	9mm	9mm
Faces	3	24	10	30	N/A	N/A	N/A
Finish	Matte	Matte	Matte	Matte	Matte	Matte	Matte
Edge	Rectified	Rectified	Rectified	Rectified	Cut	Cut	Cut
Grout Joint Recommendation	1/8"	1/8"	1/8"	1/8"	1/8"	1/8"	1/8"
Testing	Abrasion Resistance C1027	Breaking Strength C648	Chemical Resistance C650	Water Absorption C373	DCOF ANSI A137.1	Scratch Hardness MOHS	Shade Variation Rating
Results*	III	>500 lbf	Resistant	<0.50%	<u>&gt;</u> 0.60	7	V2

Product and Installation Details | ANSI A108.02 Section 4.3.8.2 - For running bond/brick joing patterns utilizing tiles (square or rectangular) where the side being offset is greater than 18" (nominal dimension), the running bond offset will be a maximum of 33% unless otherwise specified by the tile manufacturer. If an offset greater than 33% is specified, specifier and owner must approve mock-up and lippage.

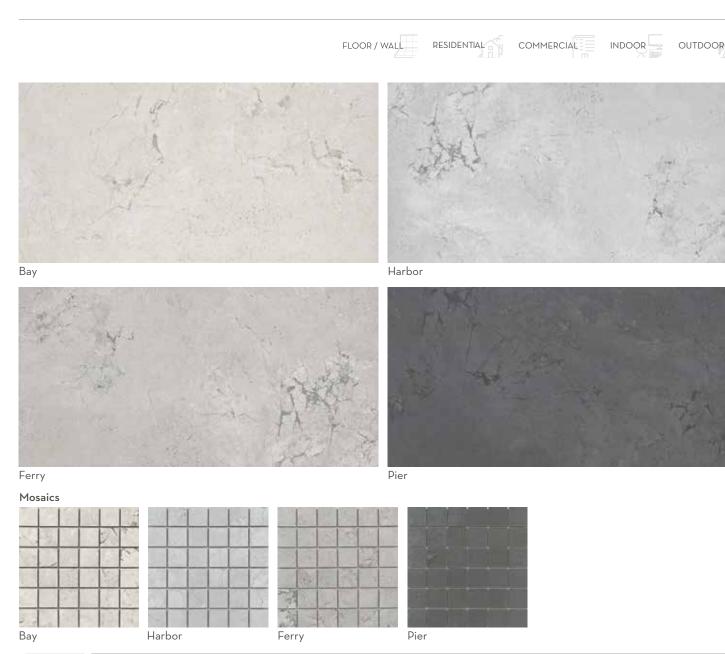


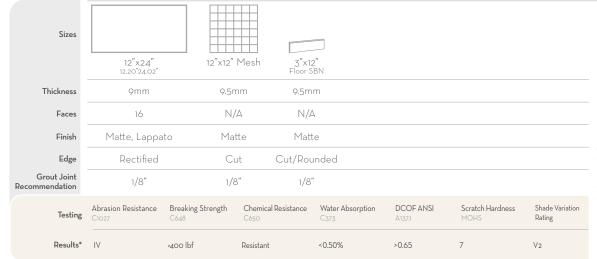




### NETWORK<sup>TM</sup> Glazed Porcelain







Product and Installation Details | ANSI A108.02 Section 4.3.8.2 - For running bond/brick joing patterns utilizing tiles (square or rectangular) where the side being offset is greater than 18" (nominal dimension), the running bond offset will be a maximum of 33% unless otherwise specified by the tile manufacturer. If an offset greater than 33% is specified, specifier and owner must approve mock-up and lippage.





- Ded List Free
- Health Product Declaration (HPD) provided upon request
- Product Packaging is 100% recyclable
- VOC Free
- Recycled Content 0%
  - Pre & Post-Consumer

Newport™ artfully blends the look of marble and concrete, creating a notable design aesthetic. Cool undertones highlight the trending industrial look of spaces.

## NEWPORT<sup>TM</sup> Glazed Porcelain







Legend

Novel





Saga

Sizes 18"x18" 17.72"x17.72 Thickness 10.5mm Faces 4 Finish Matte Pressed Edge **Grout Joint** 1/16" Recommendation Chemical Resistance DCOF ANSI Scratch Hardness Shade Variation Abrasion Resistance Breaking Strength Water Absorption Testing Rating Results\* >375 lbf Resistant 3.0 - 7.0% >0.42 V2



- Pre-scoring provides a consistent design and easy installation.
- Apply grout directly over the scored tile lines. Fusion Pro grout is recommended.
- Scored lines have a grout width of 1/16".
- Gives the impression of a 9"x9" tile install.
- Great for walls and backsplash applications!



- Ded List Free
- Health Product Declaration (HPD) provided upon reques
- Product Packaging is 100% recyclable
- VOC Free
- Recycled Content 7-10%
  - re-Consumer

A traditional look takes on a modern flare with Nostalgia™. The design harkens back to when skilled artisans hand painted tiles. The 18″x18″ pre-scored size combines old world craftmanship with modern technology providing an easy-to-install designer look.

### NOSTALGIA™

Glazed Ceramic



FLOOR / WALL

RESIDENTIAL

COMMERCIAL

INDOOR

OUTDOOR





White


Gray



#### Mosaics







White Gray

Sizes	12"x24" 11.81'x23.62"		Mesh 3" Floo	x24" or SBN			
Thickness	8.5mm	8.5r	mm 8.5	5mm			
Faces	18	N/	/Δ ١	N/A			
Finish	Matte	Ma	tte M	atte			
Edge	Pressed	С	ut Cut/F	≀ounded			
Grout Joint Recommendation	1/8"	1/8	3" 1	/8"			
Testing	Abrasion Resistance C1027	Breaking Strength C648	Chemical Resistance C650	Water Absorption C373	DCOF ANSI A137.1	Scratch Hardness MOHS	Shade Variation Rating
Results*	III	>350 lbf	Resistant	<0.50%	>0.50	5	V3

Product and Installation Details | ANSI A108.02 Section 4.3.8.2 - For running bond/brick joing patterns utilizing tiles (square or rectangular) where the side being offset is greater than 18" (nominal dimension), the running bond offset will be a maximum of 33% unless otherwise specified by the tile manufacturer. If an offset greater than 33% is specified, specifier and owner must approve mock-up and lippage.









Offered in soothing, cool tones, Nova<sup>™</sup> recreates the classic look of natural stone in a glazed porcelain tile. The soft veining and tonal variation creates depth and textural interest in any application.





FLOOR / WALL

RESIDENTIAL

COMMERCIAL

INDOOR

OUTDOOR



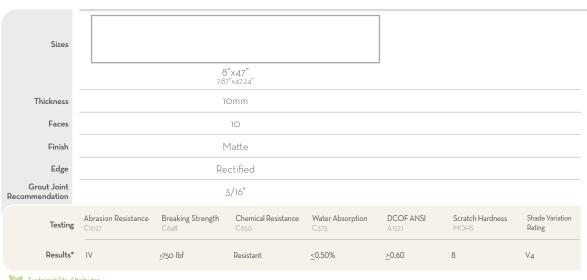
Dawn



Sunrise



Evening



Product and Installation Details | ANSI A108.02 Section 4.3.8.2 - For running bond/brick joing patterns utilizing tiles (square or rectangular) where the side being offset is greater than 18" (nominal dimension), the running bond offset will be a maximum of 33% unless otherwise specified by the tile manufacturer. If an offset greater than 33% is specified, specifier and owner must approve mock-up and lippage.







Orchard $^{\mathsf{TM}}$  offers the beautiful timeless look of hardwood in stylish colors with the added benefits of porcelain. The graphic details of the warm, earthy colors achieve realistic wood textures in a modish plank size.

### ORCHARD™ Glazed Porcelain





RESIDENTIAL

COMMERCIAL

INDOOR

OUTDOOR





Bianco

Tortora



Grigio Antracite

Thickness	24"x47" 23.62"x47.24" 10mm	12"x2 11.81"x2; 9.5m	3.62" m	3"x12" Floor SB 9.5mm	SN .			
Faces Finish	8 Matte	32 Mat	te	N/A Matte				
Edge Grout Joint Recommendation	Rectified	Rectif		Cut/Rour 1/8"	nded			
Testing	Abrasion Resistance	Breaking Strength C648	Chemical I C650	Resistance	Water Absorption C373	DCOF ANSI A137.1	Scratch Hardness MOHS	Shade Variation Rating
Results*	III - V	>625 lbf	Resistant		<0.50%	>0.42	6	V <sub>2</sub>

Product and Installation Details | ANSI A108.02 Section 4.3.8.2 - For running bond/brick joing patterns utilizing tiles (square or rectangular) where the side being offset is greater than 18' (nominal dimension), the running bond offset will be a maximum of 33% unless otherwise specified by the tile manufacturer. If an offset greater than 33% is specified, specifier and owner must approve mock-up and lippage.





- Ded List Ere
  - Health Product Declaration (HPD) provided upon request
- Product Packaging is 100% recyclable
- VOC Free
- Recycled Content 20% Pre-Consumer



Outpost  $^{\!\scriptscriptstyle{\mathsf{T}}}$  is a contemporary stone look featuring harmonious variations in hues ideal for any space. The industrial look of stone is combined with warm earthy colors to create the ideal aesthetic.

## OUTPOST™ Glazed Body Match Porcelain



PARKVIEW™ 4 Colors | 2 Sizes





Blue










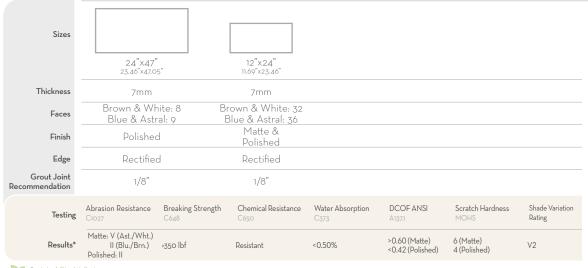




Astral

White Brown

Polished Not Recommended for Use as Commercial Wet Area Flooring or Outdoor Flooring



Product and Installation Details | ANSI A108.02 Section 4.3.8.2 - For running bond/brick joing patterns utilizing tiles (square or rectangular) where the side being offset is greater than 18" (nominal dimension), the running bond offset will be a maximum of 33% unless otherwise specified by the tile manufacturer. If an offset greater than 33% is specified, specifier and owner must approve mock-up and lippage.







Inspired by the world's finest marbles, Parkview<sup>™</sup> offers traditional marble looks with classic whites and the deepest blacks as well as unconventional marbles with its deep, rich cobalt blue. Each unique tile is enhanced by contrasting veining and striking golds. The thin 7mm thickness makes installation a breeze.

### PARKVIEW™

Glazed Porcelain





RESIDENTIAL

COMMERCIAL

INDOOR


OUTDOOR







Secco Talento



Annata







Sizes	24"x24" 23.62"x23.62"	12"x24" 11.81"x23.62"	12"x12" Mesh 11.81"x11.81"	3"x12" Floor SBN	
Thickness	10.5mm	10mm	8.5mm	10mm	
Faces	8	11	N/A	20	
Finish	Matte	Matte	Matte	Matte	
Edge	Pressed	Pressed	Cut	Cut/Rounded	
Grout Joint Recommendation	3/16"	3/16"	3/16"	3/16"	

Testing	Abrasion Resistance	Breaking Strength	Chemical Resistance	Water Absorption	DCOF ANSI	Scratch Hardness	Shade Variation
	C1027	C648	C650	C373	A137.1	MOHS	Rating
Results*	IV	>400 lbf	Resistant	<0.50%	>0.42	6	V2

Product and Installation Details | ANSI A108.02 Section 4.3.8.2 - For running bond/brick joing patterns utilizing tiles (square or rectangular) where the side being offset is greater than 18" (nominal dimension), the running bond offset will be a maximum of 35% unless otherwise specified by the tile manufacturer. If an offset greater than 33% is specified, specifier and owner must approve mock-up and lippage.



#### Sustainability Attributes

- Red List Free
- ) provided upon request
- Product Packaging is 100% recyclable

Looking for a design moment? Look no further than Pienza™. Named after a glorious Tuscan town, the collection delivers a sophisticated look for the home. Four neutral colorways offer depth, texture and unique looks.

PIENZA<sup>TM</sup>
Glazed Porcelain



FLOOR / WALL

RESIDENTIAL

COMMERCIAL

INDOOR

OUTDOOR



Smoke



Oak



Gray

Sizes							
		6"x36" 5.91"x35.43"			6"x24" 5.91"x23.62"		
Thickness	10mm			10.5mm			
Faces	20				20		
Finish		Matte		Matte			
Edge		Pressed		Pressed			
Grout Joint Recommendation		3/16"			3/16"		
Testing	Abrasion Resistance C1027	Breaking Strength C648	Chemical Resistance C650	Water Absorption C373	DCOF ANSI A137.1	Scratch Hardness MOHS	Shade Variation Rating
Results*	IV	≥300 lbf	Resistant	<u>&lt;</u> 0.50%	<u>&gt;</u> 0.60	7	V <sub>2</sub>

Product and Installation Details | ANSI A108.02 Section 4.3.8.2 - For running bond/brick joing patterns utilizing tiles (square or rectangular) where the side being offset is greater than 18" (nominal dimension), the running bond offset will be a maximum of 33% unless otherwise specified by the tile manufacturer. If an offset greater than 33% is specified, specifier and owner must approve mock-up and lippage.





- Red List Free
- ration (HPD) provided upon request
- Product Packaging is 100% recyclable

Pocono $^{\text{TM}}$  mimics the unique gradations and variances found in natural wood. This series is offered in sizes inspired by natural wood flooring and durable glazed porcelain.







RESIDENTIAL

COMMERCIAL

INDOOR

OUTDOOR



Moon



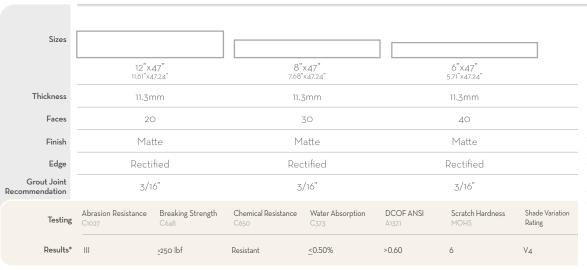
Midnight



Caramel



Coffee



Product and Installation Details | ANSI A108.02 Section 4.3.8.2 - For running bond/brick joing patterns utilizing tiles (square or rectangular) where the side being offset is greater than 18" (nominal dimension), the running bond offset will be a maximum of 33% unless otherwise specified by the tile manufacturer. If an offset greater than 33% is specified, specifier and owner must approve mock-up and lippage.

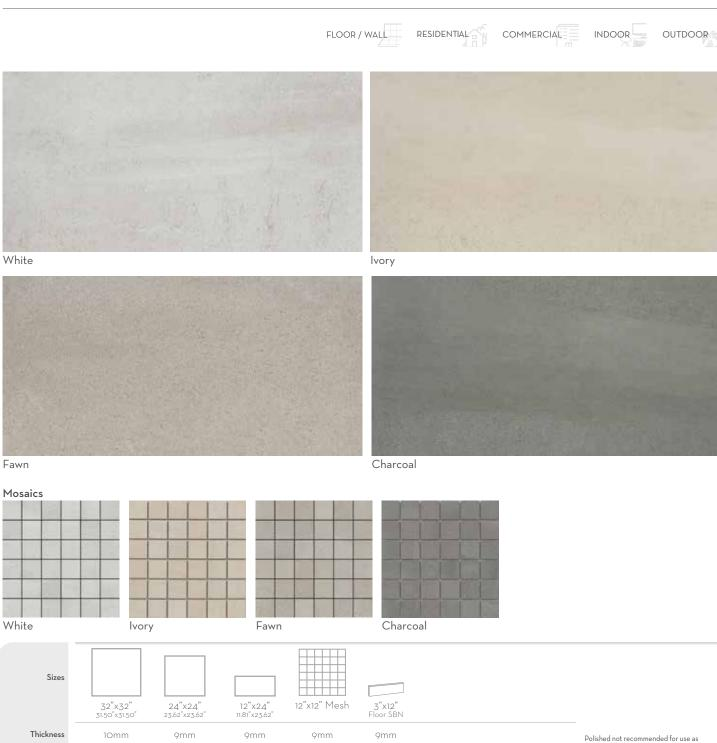




Porch<sup>™</sup> features subtle wood grain movement that flows across tile panels. Caramel and coffee inspired tones invite color variation on interior and exterior floors. An understated matte finish completes the glazed porcelain tile for enhanced visual depth.







N/A

Matte

Cut

3/16"

<0.50%

Water Absorption

N/A

Matte &

Polished

Cut/Rounded

3/16"

DCOF ANSI

>0.50 (Matte)

<0.42 (Polished)

Scratch Hardness

7 (Matte) 6 (Polished)

Shade Variation

Rating

٧3

#### Sustainability Attributes

Faces

Finish

Edge

Testing

Results\*

**Grout Joint** 

Recommendation

Resistant

10

Matte &

Polished

Rectified

3/16"

Chemical Resistance

Ш

8

Matte &

Polished

Rectified

3/16"

Abrasion Resistance

8

Matte &

Polished

Rectified

3/16"

Breaking Strength

>550 lbf

#### commercial or outdoor flooring.

Product and Installation Details | ANSI A108.02 Section 4.3.8.2 - For running bond/brick joing patterns utilizing tiles (square or rectangular) where the side being offset is greater than 18" (nominal dimension), the running bond offset will be a maximum of 33% unless otherwise specified by the tile manufacturer. If an offset greater than 33% is specified, specifier and owner must approve mock-up and lippage.




Porto  $II^{\mathsf{TM}}$  is inspired by the simplistic look of concrete and stone in large format sizes and a range of colors. Available in matte or polished, Porto II is ideal for both residential and commercial spaces.

## PORTO II<sup>TM</sup> Glazed Porcelain



by the tile manufacturer. If an offset greater than 33% is specified, specifier and owner must approve mock-up and lippage.

Recommended 33% Offset\*



Sustainability Attributes

Finish

Edge

Testing

Results\*

**Grout Joint** 

Recommendation

Matte

Pressed

1/8"

Abrasion Resistance

>350 lbf

Matte

Pressed

1/8"

Breaking Strength

Matte

Pressed

1/8"

Chemical Resistance

Matte

Cut

5/32"

<0.50%

Water Absorption

Matte

Cut/Rounded

3/16"

DCOF ANSI

>0.70

Scratch Hardness

Shade Variation

Rating

۷з

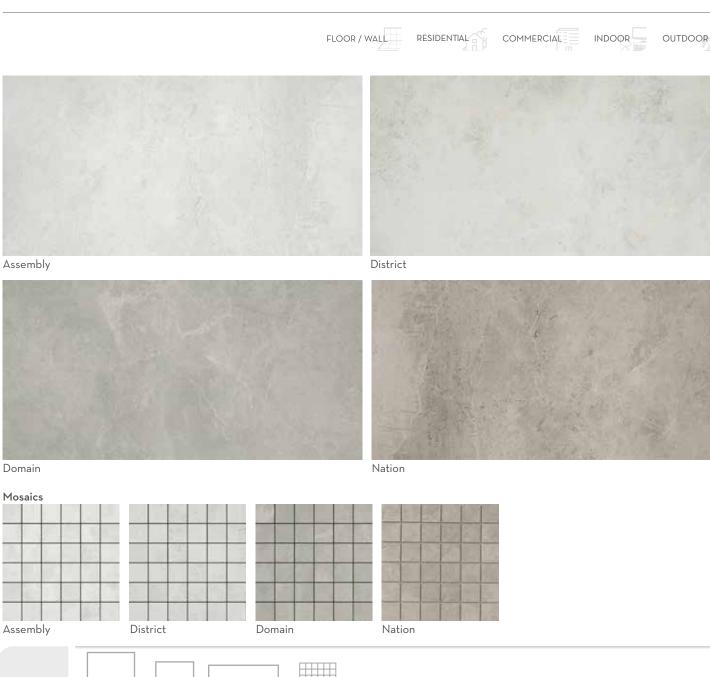
Resistant

 $^*$ For more information visit www.emser.com. Always consult a professional for proper usage and installation.

Potenza<sup>™</sup> embodies the earthy aesthetic of travertine in a durable porcelain tile. The linear brushed look creates a harmonious flow in a variety of colors.

## POTENZA<sup>TM</sup> Glazed Porcelain





Sizes	18"x18"	13"x13" 12,99"x12.99"	12"x24" 1;	3"x13" Mesh	3"x13" Floor SBN		
Thickness	8.8mm	7.2mm	9.8mm	8mm	8mm		
Faces	11	11	10	N/A	N/A		
Finish	Matte	Matte	Matte	Matte	Matte		
Edge	Pressed	Pressed	Pressed	Cut	Cut/Rounded		
Grout Joint Recommendation	3/16"	3/16"	3/16"	3/16"	3/16"		
Testing	Abrasion Resistance C1027	Breaking Strength C648	Chemical Resistance C650	Water Absorpt	tion DCOF ANSI A137.1	Scratch Hardness MOHS	Shade Variation Rating
Results*	IV	>350 lbf	Resistant	<0.50%	>0.50	7	V3

Product and Installation Details | ANSI A108.02 Section 4.3.8.2 - For running bond/brick joing patterns utilizing tiles (square or rectangular) where the side being offset is greater than 18" (nominal dimension), the running bond offset will be a maximum of 33% unless otherwise specified by the tile manufacturer. If an offset greater than 33% is specified, specifier and owner must approve mock-up and lippage.





- Red List Free
- HPD) provided upon request
- Product Packaging is 100% recyclable
- VOC Free

Realm  $\Pi^{\mathsf{TM}}$  mirrors traditional honed marble with subtle veining and refined movement. Sophisticated colors with crackled and distressed details lend a natural aesthetic. A matte finish and various tile sizes make Realm  $\Pi^{\mathsf{M}}$  ideal for numerous interiors.





RESIDENTIAL

COMMERCIAL











Patio Wynd

Sizes	18"x18" 17,72"x17,72"						
Thickness	10.5mm						
Faces	1						
Finish	Matte						
Edge	Pressed						
Grout Joint Recommendation	1/16"						
Testing	Abrasion Resistance C1027	Breaking Strength C648	Chemical Resistance C650	Water Absorption C373	DCOF ANSI A137.1	Scratch Hardness MOHS	Shade Variation Rating
Results*	IV	>375 lbf	Resistant	3.0% - 7.0%	>0.42	6	V1



- Apply grout directly over the scored tile lines. Fusion Pro grout is recommended.
- Scored lines have a grout width of 1/16".
- Gives the impression of a 9"x9" tile install.
- Great for walls and backsplash applications!



Celebrating classic patterns of the past with a modern twist - that's the beauty of Reminisce  $^{\mathbb{M}}$ . The collection offers an eclectic group of designs, providing a wide array of solutions for any space. A kaleidoscope of shapes and color delivers a statement that stands the test of time.

## REMINISCE<sup>TM</sup> Glazed Ceramic





RESIDENTIAL

COMMERCIAL


INDOOR

OUTDOOR





Alto





Pampa Tumbes

Mosaics









		THE RESERVE TO SERVE THE PARTY OF THE PARTY	
Alto	Manu	Pampa	Tumbes

Sizes	13"×13" 12.99"x12.99"	12"x24" 11.81*x23.62"	13"x13" Mesh	3"×13" Floor SBN			
Thickness	7.8mm	9mm	9mm	7.5mm			
Faces	47	37	N/A	N/A			
Finish	Matte	Matte	Matte	Matte			
Edge	Pressed	Pressed	Cut	Cut/Rounded			
Grout Joint Recommendation	3/16"	3/16"	3/16"	3/16"			
Testing	Abrasion Resistance C1027	Breaking Strength C648	Chemical Resistance C650	Water Absorption C373	DCOF ANSI A137.1	Scratch Hardness MOHS	Shade Variation Rating

<0.50%

Product and Installation Details | ANSI A108.02 Section 4.3.8.2 - For running bond/brick joing patterns utilizing tiles (square or rectangular) where the side being offset is greater than 18" (nominal dimension), the running bond offset will be a maximum of 3.3% unless otherwise specified by the tile manufacturer. If an offset greater than 3.3% is specified, specifier and owner must approve mock-up and lippage.





Results\* |V

Red List Free

• \

Resistant


Health Product Declaration (HPD) provided

≥400 lbf

Showcasing the complex veining of rare marble, Reserva  $^{\!\scriptscriptstyle\mathsf{TM}}$  brings to life the timeless look with multiple sizes and stunning colors.

### RESERVA™ Glazed Porcelain








- Red List Free
- Health Product Declaration (HPD) provided upon request
- Product Packaging is 100% recyclable

With Rhapsody®, the design possibilities are endless. Create a classic black and white checkered pattern or utilize any combination of the solids and patterns to create your own masterpiece. The alluring distressed finish makes a statement in any room.

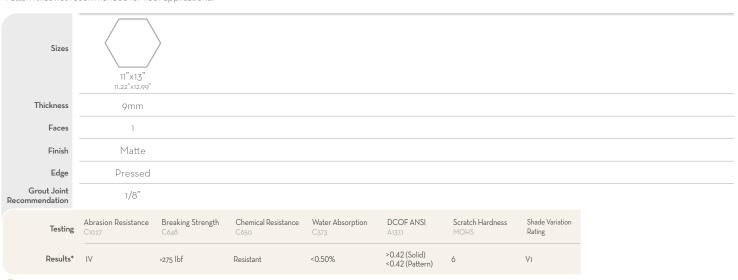
## RHAPSODY® Glazed Porcelain







Pattern tiles not recommended for floor applications.





• Red List Free

- VOC F
- Health Product Declaration (HPD) provided upon rec
- \*For more information visit www.emser.com. Always consult a professional for proper usage and installation.

Rhythm<sup>™</sup> creates a stunning look in your space with its geometric shape and unique design detail. Available in Black, White, and Silver and in solid or pattern designs, Rhythm brings new life to the traditional hex. Combine pattern tiles with solid and create a truly memorable, and design inspired look.

### $RHYTHM^{m}$

Glazed Porcelain





Taupe



Brown

Sizes		9"x36" 8.96"x36.02"					
Thickness		9.2mm					
Faces		6					
Finish		Matte					
Edge		Pressed					
Grout Joint Recommendation		3/16"					
Testing	Abrasion Resistance C1027	Breaking Strength C648	Chemical Resistance C650	Water Absorption C373	DCOF ANSI A137.1	Scratch Hardness MOHS	Shade Variation Rating
Results*	IV	>250 lbf	Resistant	<0.50%	>0.42	Check Website	V3

Product and Installation Details | ANSI A108.02 Section 4.3.8.2 - For running bond/brick joing patterns utilizing tiles (square or rectangular) where the side being offset is greater than 18" (nominal dimension), the running bond offset will be a maximum of 33% unless otherwise specified by the tile manufacturer. If an offset greater than 33% is specified, specifier and owner must approve mock-up and lippage.







Sanctuary II<sup>™</sup> reflects the simplistic beauty of natural wood grains in a durable glazed porcelain tile. Warm neutrals with rustic undertones bring a quiet elegance for an inviting retreat. Subtle visual and tactile textures elongate surfaces for a versatile, sophisticated linear design.

### SANCTUARY II™

Glazed Porcelain



RESIDENTIAL

COMMERCIAL


INDOOR

OUTDOOR





Gobi Kalahari






V2

Mojave Sahara











Kalahari Sahara Mojave

Sizes	12"×24" 11.81"×23.62"	13"x13" Mi		12" SBN			
Thickness	9.8mm	9.8mm	n 9.5r	nm			
Faces	16	N/A	N/	Ά			
Finish	Matte	Matte	Ma	tte			
Edge	Pressed	Cut	Cut Ro	unded			
Grout Joint Recommendation	3/16"	3/16"	3/1	6"			
Testing	Abrasion Resistance C1027	0 0	Chemical Resistance	Water Absorption C373	DCOF ANSI A137.1	Scratch Hardness MOHS	Shade Variation Rating

<u><</u>0.50%

<u>></u>0.50

Resistant

Product and Installation Details   ANSI A 108.02
Section 4.3.8.2 - For running bond/brick joing
patterns utilizing tiles (square or rectangular)
where the side being offset is greater than 18"
(nominal dimension), the running bond offset will
be a maximum of 33% unless otherwise specified
by the tile manufacturer. If an offset greater
than 33% is specified, specifier and owner must
annrove mock-up and linnage



Sustainability Attributes

Results\* |||

<u>≥</u>300 lbf

 ${\rm *For\,more\,information\,visit\,www.emser.com.\,Always\,consult\,a\,professional\,for\,proper\,usage\,and\,installation.}$ 

Sandstorm $^{\mathsf{TM}}$  reflects the captivating layers of sandstone in a glazed porcelain tile. High-definition printing enables natural-looking color variation, veining and fissure lines for which natural stone is known.

### SANDSTORM™

Glazed Porcelain























Bianco

Bianco Fashion

Natural





Shard Flair

Sizes	18"x18" 17.72"x17.72"						
Thickness	10.5mm						
Faces	10						
Finish	Matte						
Edge	Pressed						
Grout Joint Recommendation	1/16"						
Testing	Abrasion Resistance C1027	Breaking Strength C648	Chemical Resistance C650	Water Absorption C373	DCOF ANSI A137.1	Scratch Hardness MOHS	Shade Variation Rating
Results*	III	>350 lbf	Resistant	<0.5%	>0.60	5	V2
Sustainability Att	ributes						



Scored Tile

- Pre-scoring provides a consistent design and easy installation.
- Apply grout directly over the scored tile lines. Fusion Pro grout is recommended.
- Scored lines have a grout width of 1/16".
- Gives the impression of a 9"x9" tile install.
- Great for walls and backsplash applications!



Design that comes alive - meet Señora™. The elegant Spanish styling marries perfectly with modern design providing a sophisticated look. The subtle colorways pay homage to Spanish style architecture and brings a touch of warmth to any space.

# SEÑORA<sup>TM</sup> Glazed Ceramic



RESIDENTIAL

INDOOR





Luna



Zara

Edge	Rectified	Rectifie			Rectified	
Finish	Matte & Polished	Matte & Polishe		Matte	Polished	
Faces	4	4		12	12	
Thickness	10mm	9mm		8mm	8mm	
Sizes	31"×31" 31.30"×31.30"	24"x47' 23.50'x47.0	, 12"x 9" 11	.24" Matte .81"x23.62"	12"x24" Polished	

Product and Installation Details | ANSI A108.02 Section 4.3.8.2 - For running bond/brick joing patterns utilizing tiles (square or rectangular) where the side being offset is greater than 18" (nominal dimension), the running bond offset will be a maximum of 3.3% unless otherwise specified by the tile manufacturer. If an offset greater than 3.3% is specified, specifier and owner must approve mock-up and lippage.





- Red List Free
  - h Product Declaration (HPD) provided upon request
- Product Packaging is 100% recyclable
- \*For more information visit www.emser.com. Always consult a professional for proper usage and installation.

Want to give your next design project a look of modern elegance? Serendra™ porcelain marble look tile provides a cool, rich and distinguished look that never goes out of style and is easy to maintain. The variations in each tile contribute to its distinctive appeal. Serendra comes in three colors and three sizes.

## SERENDRA<sup>TM</sup> Glazed Porcelain



RESIDENTIAL

COMMERCIAL

INDOOR

OUTDOOR






Figure Contour





Profile Shadow









Profile Contour Figure

Sizes	12"x24" 11.81°x23.62"	13"x13" Me	sh 3"x12" Floor SBN				
Thickness	9.8mm	9.8mm	9.7mm				
Faces	6	N/A	N/A				
Finish	Matte	Matte	Matte				
Edge	Pressed	Cut	Cut/Rounde	ed			
Grout Joint Recommendation	1/8"	3/16"	3/16"				
Testing	Abrasion Resistance	Breaking Strength	Chemical Resistance	Water Absorption	DCOF ANSI	Scratch Hardness	Shade Variation Rating

Testing	Abrasion Resistance	Breaking Strength	Chemical Resistance	Water Absorption	DCOF ANSI	Scratch Hardness	Shade Variation
	C1027	C648	C650	C373	A137.1	MOHS	Rating
Results*	III	≥700 lbf	Not Resistant	<u>&lt;</u> 0.50%	<u>&gt;</u> 0.55	6	V3

Product and Installation Details | ANSI A108.02 Section 4.3.8.2 - For running bond/brick joing patterns utilizing tiles (square or rectangular) where the side being offset is greater than 18" (nominal dimension), the running bond offset will be a maximum of 35% unless otherwise specified by the tile manufacturer. If an offset greater than 33% is specified, specifier and owner must approve mock-up and lippage.

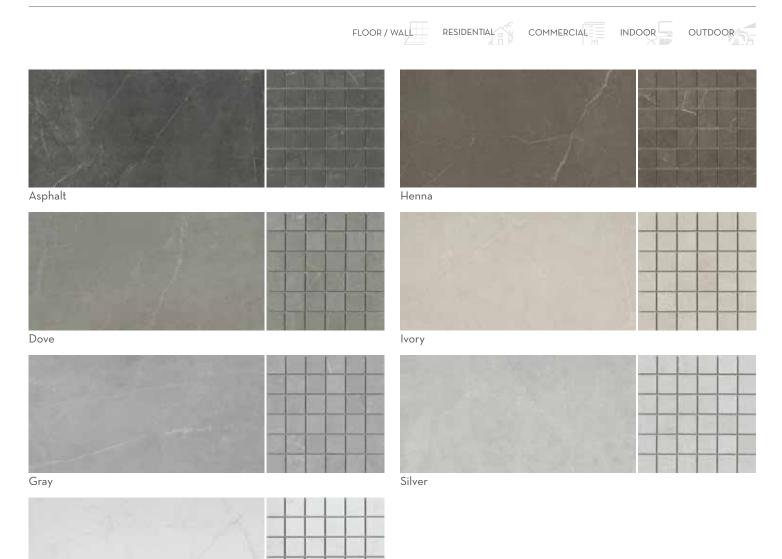




Inspired by the artistic blend of watercolors, Silhouette™ strides in with soft tones and linear flow creating an inviting environment.

## SILHOUETTE<sup>TM</sup> Glazed Porcelain





۱۸/	Lan.
VV	hite

Sizes	24"x24" 23,62*x23,62*	24"x47" 23.62"x47.24"	12"x24" 11.81'x23.62"	6"x12" 5.83"x11.81"	9"x10"	13"X13" Mesh	3"x12" Floor SBN
Thickness	9.3mm	10.2mm	8.4mm	8.4mm	8mm	9mm	8.4mm
Faces	12	6	12	12	Check Website	N/A	N/A
Finish	Matte & Polished	Matte & Polished	Matte & Polished	Polished	Matte	Matte	Matte & S
Edge	Rectified	Rectified	Rectified	Rectified	Check Website	Cut	Cut/Round (
Grout Joint Recommendation	1/8"	1/8"	1/8"	3/64"	Check Website	1/8"	1/8" k
Testing	Abrasion Resistance C1027	Breaking Strength C648	Chemical Resistance C650	Water Absorption C373	DCOF ANSI A137.1	Scratch Hardness MOHS	Shade Variation Rating
Results*	IV	>345 lbf	Resistant	<0.50%	>0.55 (Matte) <0.42 (Polished)	7 (Matte) 3 (Polished)	V2 V3 (6"x12")

Product and Installation Details | ANSI A108.02 Section 4.3.8.2 - For running bond/brick joing patterns utilizing tiles (square or rectangular) where the side being offset is greater than 18" (nominal dimension), the running bond offset will be a maximum of 33% unless otherwise specified by the tile manufacturer. If an offset greater than 33% is specified, specifier and owner must approve mock-up and lippage.





- Red List Free
  - lealth Product Declaration (HPD) provided upon request
- Product Packaging is 100% recyclable

Sterlina<sup>™</sup> beautifully unifies the look of timeless marble with the urban touch of concrete. Available in matte and polished finish and seven colorways to achieve any desired look.

### STERLINA<sup>TM</sup> Glazed Porcelain




RESIDENTIAL

COMMERCIAL

INDOOR

OUTDOOR



Pure White

#### Mosaics





Sizes	32"x32" 31.50°x31.50"	24"×47" 23,62"×47.24"	24"x24" 23.62"x23.62"	12"x24" 11.81"x23.62"	12"x12" Mesh	12"x12" Mesh	3"x12" Floor SBN
Thickness	9.5mm	9.5mm	9.5mm	9.5mm	9.4mm	9.4mm	9.5mm
Faces	1	1	1	1	N/A	N/A	1
Finish	Polished	Polished	Matte & Polished	Matte & Polished	Matte	Polished	Matte & Polished
Edge	Rectified	Rectified	Rectified	Rectified	Cut	Cut	Cut/Rounded
Grout Joint Recommendation	3/16"	3/16"	3/16"	3/16"	3/16"	3/16"	3/16"
Testing	Abrasion Resistance C1027	Breaking Strength C648	Chemical Resistance C650	Water Absorption C373	DCOF ANSI A137.1	Scratch Hardness MOHS	Shade Variation Rating
Results*	IV (Matte) III (Polished)	>400 lbf	Resistant	<0.50%	>0.55 (Matte) <0.42 (Polished)	7 (Matte) 5 (Polished)	Vı

Product and Installation Details | ANSI A108.02 Section 4.3.8.2 - For running bond/brick joing patterns utilizing tiles (square or rectangular) where the side being offset is greater than 18" (nominal dimension), the running bond offset will be a maximum of 35% unless otherwise specified by the tile manufacturer. If an offset greater than 33% is specified, specifier and owner must approve mock-up and lippage.





- Red List Free
- Declaration (HPD) provided upon request
- Product Packaging is 100% recyclable



## STYLE IITM Glazed Porcelain



RESIDENTIAL

COMMERCIAL







Vadret

Results*	III	>350 lbf	Resistant	<0.50%	<0.42	3	V2
Testing	Abrasion Resistance C1027	Breaking Strength C648	Chemical Resistance C650	Water Absorption C373	DCOF ANSI A137.1	Scratch Hardness MOHS	Shade Variation Rating
Grout Joint ecommendation	3/16"	3/16"	3/16"				
Edge	Rectified	Rectified (	Cut/Rounded				
Finish	Polished	Polished	Polished				
Faces	6	20	N/A				
Thickness	8.2mm	8.2mm	9mm				
Sizes	24"x24" 23,62"x23,62"	12"x24" 11.61"x23.62"	3"x12" Floor SBN				

Product and Installation Details | ANSI A108.02 Section 4.3.8.2 - For running bond/brick joing patterns utilizing tiles (square or rectangular) where the side being offset is greater than 18" (nominal dimension), the running bond offset will be a maximum of 33% unless otherwise specified by the tile manufacturer. If an offset greater than 33% is specified, specifier and owner must approve mock-up and lippage.





Recreate the elegant look of marble and stone and add a touch of elegance and natural beauty to any space.

## $SWEDEN^{TM}$ Glazed Porcelain





Rhone

#### Mosaics



Sizes	32"x32" 31.50"x31.50"	24"×47" 23.62"×47.24"	12"x23" (M) 11.81"x23.62"	11"x23" (P)	12"x12" Mesh	3"x12" Floor SBN	
Thickness	10mm	10mm	10mm	10mm	10mm	10mm	
Faces	20	20	20	20	N/A	N/A	
Finish	Polished	Polished	Matte	Polished	Matte & Polished	Matte & Polished	
Edge	Rectified	Rectified	Rectified	Rectified	Cut	Cut/Rounded	
Grout Joint Recommendation	3/16"	3/16"	3/16"	3/16"	3/16"	3/16"	
Testing	Abrasion Resistance C1027	Breaking Strength C648	Chemical Resistance C650	Water Absorption C <sub>373</sub>	DCOF ANSI A137.1	Scratch Hardness MOHS	Shade Variation Rating
Results*	IV (Matte) III (Polished)	>700 lbf	Resistant	<0.50%	>0.65 (Matte) <0.42 (Polished)	6 (Matte) 5 (Polished)	V2

Product and Installation Details | ANSI A108.02 Section 4.3.8.2 - For running bond/brick joing patterns utilizing tiles (square or rectangular) where the side being offset is greater than 18" (nominal dimension), the running bond offset will be a maximum of 3.3% unless otherwise specified by the tile manufacturer. If an offset greater than 3.3% is specified, specifier and owner must approve mock-up and lippage.





- Red List Free
- Health Product Declaration (HPD) provided upon request
- Product Packaging is 100% recyclable
- VOC Free
- Recycled Content 0%
- Pre- & Post-Consume

Swiss  $II^{\mathsf{TM}}$  radiates sophisticated beauty highlighting the soft veining of natural stone in a porcelain tile. With polished and matte finishes in multiple sizes, the design possibilities are limitless.



















Bianco





Carbon Dove

#### Mosaics







Dove

Carbon

Sizes	12"x24" 12.2"x24.02"	12"x12" N		(12" SBN			
Thickness	9mm	9.5m	m 9r	nm			
Faces	16	N/A	A N	/Α			
Finish	Matte	Matt	te Ma	atte			
Edge	Pressed	Cut	t Cut/Ro	ounded			
Grout Joint Recommendation	1/8"	1/8"	1/	8"			
Testing	Abrasion Resistance C1027	Breaking Strength C648	Chemical Resistance C650	Water Absorption C373	DCOF ANSI A137.1	Scratch Hardness MOHS	Shade Variation Rating
Results*	IV	>375 lbf	Resistant	<0.50%	>0.65	7	V2

Product and Installation Details | ANSI A108.02 Section 4.3.8.2 - For running bond/brick joing patterns utilizing tiles (square or rectangular) where the side being offset is greater than 18" (nominal dimension), the running bond offset will be a maximum of 3.3% unless otherwise specified by the tile manufacturer. If an offset greater than 3.3% is specified, specifier and owner must approve mock-up and lippage.





- ${}^*\!For more information visit www.emser.com. Always consult a professional for proper usage and installation.$

Technique  $^{\text{\tiny M}}$  showcases the intricate veining in natural stone. Offered in contemporary colors it will add charm to any installation.

# TECHNIQUE™ Glazed Porcelain















Bianco

Gesso





Sizes	24"x24" 2362"x2362"	12"×24" 12.2"×24.02"	3"×24" Floor SBN				
Thickness	10mm	10mm	10mm				
Faces	8	16	N/A				
Finish	Polished	Matte	Matte & Polished				
Edge	Pressed	Rectified	Cut/Rounde	ed			
Grout Joint Recommendation	3/16"	1/8"	1/8"				
Testing	Abrasion Resistance C1027	Breaking Strength C648	Chemical Resistance C650	Water Absorption C373	DCOF ANSI A137.1	Scratch Hardness MOHS	Shade Variation Rating

<0.50%

<u>></u>0.42

Product and Installation Details | ANSI A108.02 Section 4.3.8.2 - For running bond/brick joing patterns utilizing tiles (square or rectangular) where the side being offset is greater than 18" (nominal dimension), the running bond offset will be a maximum of 3.3% unless otherwise specified by the tile manufacturer. If an offset greater than 3.3% is specified, specifier and owner must approve mock-up and lippage.





Results\* |||

- Red List Free
  - Ilth Product Declaration (HPD) provided upon request
- Product Packaging is 100% recyclable



Resistant



≥250 lbf

Terazio™ is an alluring recreation of quartz-like attributes in a durable porcelain tile. High-definition inkjets create natural speckled variations on the surface in neutral earth tones. Terazio provides a smooth, luminous finish for residential and commercial applications.

### TERAZIO™

Glazed Porcelain




RESIDENTIAL

COMMERCIAL

INDOOR







#### Mosaics



I	ver	I	aup	$\in$

Sizes	18"x18" 17.60"x17.60"	12"X12" 12.28"X12.28"	12."X12" Mesh 12.28"x12.28"	3"x12" Floor SBN				
Thickness	8.4mm	8mm	8mm	7mm				
Faces	8	8	N/A	N/A				
Finish	Matte	Matte	Matte	Matte				
Edge	Pressed	Pressed	Cut	Cut/Rounded				
Grout Joint Recommendation	3/16"	3/16"	3/16"	3/16"				
Testing	Abrasion Resistance C1027	Breaking Strength C648	Chemical Resistance C650	Water Absorption C373	DCOF ANSI A137.1	Scratch Hardness MOHS	Shade Variation Rating	
Results*	III	≥250 lbf	Not Resistant	<u>&lt;</u> 0.50%	>7.0%	7	V2	




- Sustainability Attributes

  Red List Free

  Health Product Declaration (HPD) provided upon request
  Product Packaging is 100% recyclable

Tesola $^{\text{TM}}$  presents the subtle look of concrete in soft neutral colors. This fast trending look is offered in two sizes and coordinating mosaics.





RESIDENTIAL

COMMERCIAL

INDOOR

OUTDOOR



Gray



Taupe



Brown

Testing	Abrasion Resistance C1027	Breaking Strength C648	Chemical Resistance C650	Water Absorption C <sub>373</sub>	DCOF ANSI A137.1	Scratch Hardness MOHS	Shade Variation Rating
Grout Joint Recommendation		3/16"					
Edge		Rectified					
Finish		Matte					
Faces		12					
Thickness		10.5mm					
		8"x45" 7.89"x44.88"					
Sizes							

Product and Installation Details | ANSI A108.02 Section 4.3.8.2 - For running bond/brick joing patterns utilizing tiles (square or rectangular) where the side being offset is greater than 18" (nominal dimension), the running bond offset will be a maximum of 33% unless otherwise specified by the tile manufacturer. If an offset greater than 33% is specified, specifier and owner must approve mock-up and lippage.





- ${}^*\!For more information visit www.emser.com. Always consult a professional for proper usage and installation.$





RESIDENTIAL

COMMERCIAL








White





Silver

Twilight









White

Oyster

Silver

Twilight

Sizes	12"x24"	12"X12"			x12" or SBN			
Thickness	9mm	9m	m	9	mm			
Faces	1	N/	Ά	1	V/A			
Finish	Matte	Ma	tte	М	atte			
Edge	Rectified	С	ut	Cut/F	Rounded			
Grout Joint Recommendation	1/8"	Che Web			neck Bsite			
Testing	Abrasion Resistance C1027	Breaking Strength C648	Chemical Re C650	sistance	Water Absorption C373	DCOF ANSI A137.1	Scratch Hardness MOHS	Shade Variation Rating
Results*	III	>325 lbf	Resistant		<0.50%	>0.42	7	V1

Product and Installation Details | ANSI A108.02 Section 4.3.8.2 - For running bond/brick joing patterns utilizing tiles (square or rectangular) where the side being offset is greater than 18" (nominal dimension), the running bond offset will be a maximum of 35% unless otherwise specified by the tile manufacturer. If an offset greater than 33% is specified, specifier and owner must approve mock-up and lippage.





- Ded List Free
- Health Product Declaration (HPD) provided upon reques
- Product Packaging is 100% recyclable
- VOC Free
- 0% Pre- & PostCarrage Pre-
- Consumer

Inspired by woven textiles, Thread  $\mathsf{II}^{\mathsf{m}}$  offers a subtle color palette with coordinating mosaics.

### THREAD II™

Glazed Porcelain



RESIDENTIAL










Beige Silver Noce



Sizes	17"x17" 17.30"x17.30"	13"x13" 13.10"x13.10"	13"x13" Mesh 12,99'x12,99'	3"X13" Floor SBN			
Thickness	9mm	7.7mm	9mm	7.7mm			
Faces	4	4	N/A	N/A			
Finish	Matte	Matte	Matte	Matte			
Edge	Pressed	Pressed	Cut Cu	ıt/Rounded			
Grout Joint Recommendation	1/8"	1/8"	3/16"	3/16"			
Testing	Abrasion Resistance C1027	Breaking Strength C648	Chemical Resistance C650	Water Absorption C373	DCOF ANSI A137.1	Scratch Hardness MOHS	Shade Variation Rating
Results*	III	≥250 lbf	Non-Resistant	<u>&lt;</u> 5%	<u>&gt;</u> 0.42%	7	V2


- Sustainability Attributes

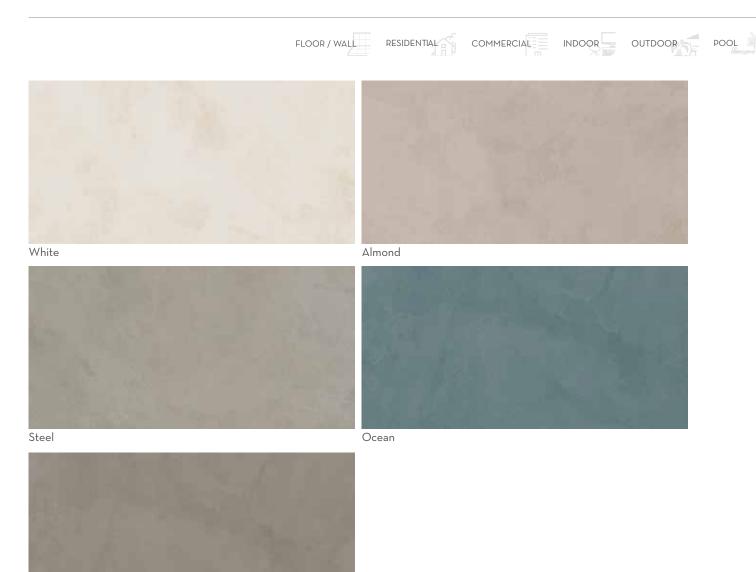
  Red List Free

  Health Product Declaration (HPD) provided upon request
  Product Packaging is 100% recyclable

With subtle veining and rich earthy colors, Toledo $^{\mathsf{TM}}$ , a glazed ceramic tile series, recalls age old stone in traditional sizes and colors.







Taupe



Product and Installation Details | ANSI A108.02 Section 4.3.8.2 - For running bond/brick joing patterns utilizing tiles (square or rectangular) where the side being offset is greater than 18" (nominal dimension), the running bond offset will be a maximum of 35% unless otherwise specified by the tile manufacturer. If an offset greater than 33% is specified, specifier and owner must approve mock-up and lippage.





- Red List Free
  - Product Declaration (HPD) provided upon request
- Product Packaging is 100% recyclable



Trendz<sup>™</sup> takes fashion to a new level by combining sophisticated colors with subtle shimmer. The result is undeniably beautiful. From the cool ocean blue to the contemporary steel gray, Trendz is sure to have a look to match any decor. Available in two sizes including a large 12x35 plank and is ideal for any room where a twist on traditional looks is desired.

# TRENDZ<sup>TM</sup> Glazed Porcelain

















Album


Diary



Journal

Ledger











Album

Diary

Journal

Ledger

>0.55

Sizes	21"×21" 21.38"×21.38	13"×13" 13.07"×13.07"	12"x24" 12.2"x24.02"	13"x13" Mesh	3"x13" Floor SBN		
Thickness	8.5mm	8mm	8.5mm	8.5mm	8mm		
Faces	8	16	16	N/A	N/A		
Finish	Matte	Matte	Matte	Matte	Matte		
Edge	Pressed	Pressed	Pressed	Cut	Cut/Round	ed	
Grout Joint Recommendation	1/8"	1/8"	1/8"	1/8"	1/8"		
Testing	Abrasion Resistance C1027	Breaking Strength C648	Chemical Resistance C650	Water Absorption C373	DCOF ANSI A137.1	Scratch Hardness MOHS	Shade Variation Rating

<0.50%

Resistant

Product and Installation Details | ANSI A108.02 Section 4.3.8.2 - For running bond/brick joing patterns utilizing tiles (square or rectangular) where the side being offset is greater than 18" (nominal dimension), the running bond offset will be a maximum of 35% unless otherwise specified by the tile manufacturer. If an offset greater than 33% is specified, specifier and owner must approve mock-up and lippage.





Results\* |V

 ${}^*\!For more information visit www.emser.com. Always consult a professional for proper usage and installation.$ 

>380 lbf



# TROVATA II<sup>TM</sup> Glazed Porcelain



RESIDENTIAL







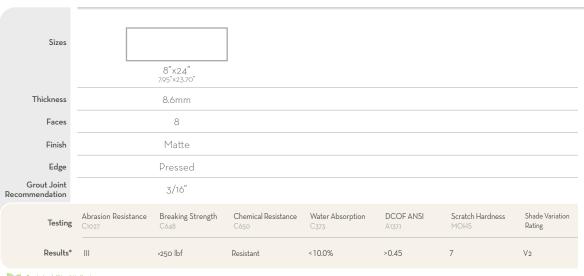
Kyoto



Osaka



Tokyo



Product and Installation Details | ANSI A108.02 Section 4.3.8.2 - For running bond/brick joing patterns utilizing tiles (square or rectangular) where the side being offset is greater than 18" (nominal dimension), the running bond offset will be a maximum of 33% unless otherwise specified by the tile manufacturer. If an offset greater than 33% is specified, specifier and owner must approve mock-up and lippage.

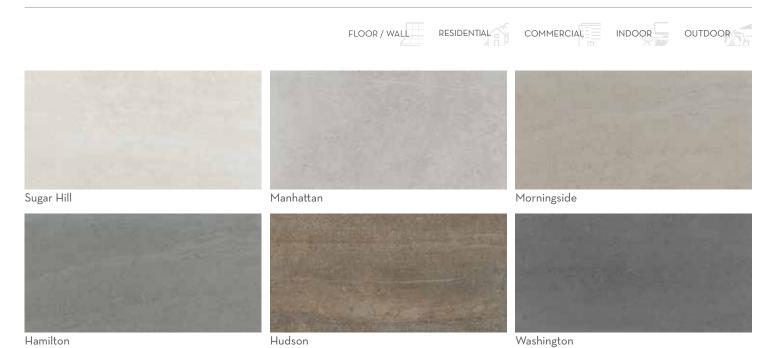













#### Mosaics



Sizes	24"×47" 24.02"×47.24"	24"> 24"> 24,02">		12"x		2"x12" Mesl		"x12" or SBN	
Thickness	10mm	9m	nm	9.5	mm	10mm	9.	5mm	
Faces	6	2	0	2	4	N/A	1	N/A	
Finish	Matte	Ma	itte	Ma	itte	Matte	M	latte	
Edge	Rectified	Rect	ified	Rect	ified	Cut	Cut/F	Rounded	
Grout Joint Recommendation	1/8"	1/-	8"	1/	8"	5/64"	5	/64"	
Testing	Abrasion Resistance C1027	Breaking Strength C648	Chemical Res	sistance	Water Absorptio C373	DCOF	ANSI	Scratch Hardness MOHS	Shade Variation Rating
Results*	IV	≥850 lbf	Resistant		<u>&lt;</u> 0.50%	<u>&gt;</u> 0.65		7	V <sub>2</sub>

Product and Installation Details | ANSI A108.02 Section 4.3.8.2 - For running bond/brick joing patterns utilizing tiles (square or rectangular) where the side being offset is greater than 18" (nominal dimension), the running bond offset will be a maximum of 33% unless otherwise specified by the tile manufacturer. If an offset greater than 33% is specified, specifier and owner must approve mock-up and lippage.





- Red List Free
  - Ith Product Declaration (HPD) provided upon request
- Product Packaging is 100% recyclable



Uptown™ features subtle textures and color variation giving it a timeless, urban feel. All colors are offered in a coordinating mosaic for a variety of installation options.

# UPTOWN™ Glazed Body Match Porcelain



RESIDENTIAL

COMMERCIAL







Groven

Varzo

Results*	Check Website	Check Website	Check Website	Check Website	Check Website	Check Website	V <sub>3</sub>
Testing	Abrasion Resistance C1027	Breaking Strength C648	Chemical Resistance C650	Water Absorption C373	DCOF ANSI A137.1	Scratch Hardness MOHS	Shade Variation Rating
Grout Joint ecommendation	1/8"	1/8"		1/8"	Check Website		
Edge	Rectified	Rectified		Rectified Cut/Rounded		ded	
Finish	Matte & Polished	Matte & Polished		Matte & Polished			
Faces	6		10	12-17	N/A		
Thickness	12mm	10mm (Matte) 9.5mm (Polished)		9mm (Matte) 2mm (Polished)	Check Website		
	24"×47" 23.62"×47.24"		"X24" "x23.62"	12"x24" 11.81"x23.62"	3"x12" Floor SBI		
Sizes							

Product and Installation Details | ANSI A108.02 Section 4.3.8.2 - For running bond/brick joing patterns utilizing tiles (square or rectangular) where the side being offset is greater than 18" (nominal dimension), the running bond offset will be a maximum of 33% unless otherwise specified by the tile manufacturer. If an offset greater than 33% is specified, specifier and owner must approve mock-up and lippage.





Vara<sup>™</sup> takes its inspiration from the natural beauty of marble. This stunning line evokes the luxurious look of natural stone but with the easy care of porcelain tile. The subtle veining and crisp coloring creates a stylish environment.

VARA<sup>TM</sup>
Glazed Porcelain



RESIDENTIAL

COMMERCIAL







Rate



Pulse

Results*	IV	≥650 lbf	Resistant	<0.50%	>0.55	9	V <sub>2</sub>
Testing	Abrasion Resistance C1027	Breaking Strength C648	Chemical Resistance C650	Water Absorption C373	DCOF ANSI A137.1	Scratch Hardness MOHS	Shade Variation Rating
Grout Joint ecommendation	1/16"						
Edge	Rectified						
Finish	Matte						
Faces	3						
Thickness	11mm						
Sizes	17"×35" 17.40"×35.04"						
		1					

Product and Installation Details | ANSI A108.02 Section 4.3.8.2 - For running bond/brick joing patterns utilizing tiles (square or rectangular) where the side being offset is greater than 18" (nominal dimension), the running bond offset will be a maximum of 33% unless otherwise specified by the tile manufacturer. If an offset greater than 33% is specified, specifier and owner must approve mock-up and lippage.





Velocity<sup>™</sup> uniquely displays the varied colors and textures of distressed wood. A popular chevron pairs natural and painted wood tones for rustic, yet modern appeal. Plank tiles invite creative layouts for geometric designs that play on patterns.

# VELOCITY™ Glazed Porcelain



RESIDENTIAL

COMMERCIAL

INDOOR

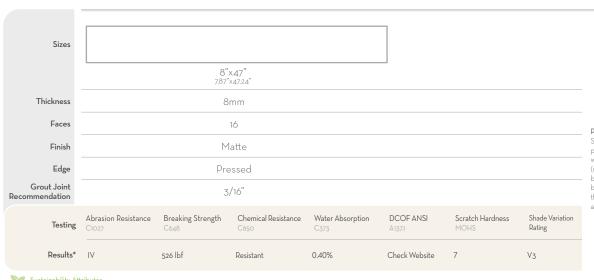
OUTDOOR



Gray



Latte



Product and Installation Details | ANSI A108.02 Section 4.3.8.2 - For running bond/brick joing patterns utilizing tiles (square or rectangular) where the side being offset is greater than 18" (nominal dimension), the running bond offset will be a maximum of 33% unless otherwise specified by the tile manufacturer. If an offset greater than 33% is specified, specifier and owner must approve mock-up and lippage.





Quietly sophisticated with all the inherent benefits of tile, that's the story behind Victus™. Natural wood looks add warmth and comfort, whether your style leans more modern and minimal or traditional and timeless.





RESIDENTIAL

COMMERCIAL

INDOOR

OUTDOOR



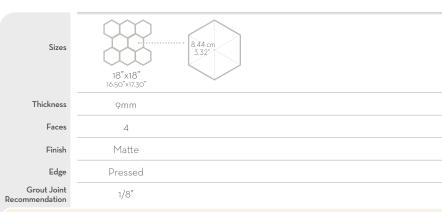



White

Ivory



Gray







• Red List Free

- VO
- Product Packaging is 100% recyclable

Virtue<sup>™</sup> features interlocking tiles that seamlessly connect for a consistent hexagon shape. Its eclectic mix of ornate patterns and smooth textures add an accent pop, or bold, allover patterning. An octagonal shape blends the craftsmanship of a mosaic with the ease of larger-format tiles.

# VIRTUE<sup>TM</sup> Glazed Porcelain





RESIDENTIAL

COMMERCIAL

INDOOR -

OUTDOOR

POOL



Trav Silver



Trav Beige



Cemento Gray



Product and Installation Details | ANSI A108.02 Section 4.3.8.2 - For running bond/brick joing patterns utilizing tiles (square or rectangular) where the side being offset is greater than 18" (nominal dimension), the running bond offset will be a maximum of 33% unless otherwise specified by the tile manufacturer. If an offset greater than 33% is specified, specifier and owner must approve mock-up and lippage.





 $Xtra^{TM}$  replicates the look of concrete and stone in multiple colors. This unique collection is suitable for indoor and outdoor spaces.



