




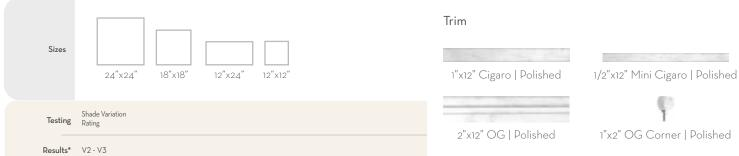
 $<sup>{}^*\!</sup>For more information visit www.emser.com. Always consult a professional for proper usage and installation.$ 

Marble varies in color and veining from stone to stone. The naturally occurring variations contribute to its distinctive appeal. Polishing achieves a glossy finish that enhances the colors of this timeless classic.

MARBLE
Polished & Honed







 $<sup>{}^*\!</sup>For more information visit www.emser.com. Always consult a professional for proper usage and installation.$ 

### WINTER FROST

#### Polished & Honed



Hexagon Large on 12"x12" Mesh | **Polished** 



Hexagon Wide on 12"x12" Mesh | Polished



Lantern on 12"x12" Mesh Polished



Leaf on 9"x10" Mesh Polished



Linear on 12"x12" Mesh Polished



Marquise on 12"x12" Mesh Polished



Oval on 12"x12" Mesh Polished



Penny on 12"x12" Mesh Polished



Prism on 12"x12" Mesh Polished




Twine on 11"x13" Mesh Polished










24"x24", 18"x18", 12"x24", 12"x12" | Polished 12"x24", 3"x6" | Honed

FLOOR / WALL RESIDENTIAL COMMERCIAL INDOOR

1"x12" Mini Cigaro | Honed & Polished




 $24"x24", 18"x18", 12"x24", 12"x12", 4"x8", 3"x6" \mid \textbf{Polished} \\ 18"x18", 12"x24", 12"x12", 4"x8", 3"x6" \mid \textbf{Honed}$ 



Pinwheel on 12"x12" Mesh Honed

Hexagon 1" on 12"x12" Mesh Honed



 $<sup>^*</sup>$ For more information visit www.emser.com. Always consult a professional for proper usage and installation.

# MARBLE Polished & Honed



FLOOR / WALL

RESIDENTIAL

COMMERCIAL

INDOOR



18"x18", 12"x24" 12"x12", 4"x8" | **Polished** 




Linear on 12"x13" Mesh Polished



Hexagon 1" on 12"x12" Mesh Polished

1"x12" Mini Cigaro | Polished





 $<sup>{}^*\!</sup>For\,more\,information\,visit\,www.emser.com.\,Always\,consult\,a\,professional\,for\,proper\,usage\,and\,installation.$ 







Bianco

24"x24", 18"x18", 12"x24", 12"x12", 4"x8", 3"x6" | **Polished** Coordinating Mosaics Available in the Marble Winter Frost Collection

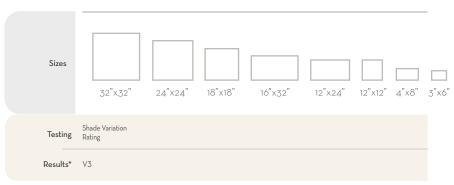


Fiore

 $32"x32",\,24"x24",\,18"x18",\,16"x32",\,12"x24",\,12"x12"\mid \textbf{Polished}$ 



Bianco 2"x2" Mosaic on 12"x12" Mesh Honed



<sup>\*</sup>For more information visit www.emser.com. Always consult a professional for proper usage and installation.

FLOOR / WALL

RESIDENTIAL

COMMERCIAL





4"x8" | Polished



Pinwheel on 12"x12" Mesh Polished



Mini Offset on 12"x12" Mesh Polished



Hexagon 1" on 12"x12" Mesh Polished

1/2"x12" Mini Cigaro | Polished

Sizes	4"x8"
Testing	Shade Variation Rating
Results*	V3

 $<sup>{}^*\!</sup>For\,more\,information\,visit\,www.emser.com.\,Always\,consult\,a\,professional\,for\,proper\,usage\,and\,installation.$ 

RESIDENTIAL

COMMERCIAL





Vicenza Cloud 12"x24", 6"x12" | Polished




Vicenza Gray Hexagon Wide on 12"x12" Mesh | Polished



Vicenza Nite 18"x18", 12"x24", 6"x12" | Honed



Vicenza White Hexagon Wide on 12"x12" Mesh | Polished



 $<sup>{}^*\!</sup>For\,more\,information\,visit\,www.emser.com.\,Always\,consult\,a\,professional\,for\,proper\,usage\,and\,installation.$ 

FLOOR / WALL RESIDENTIAL COMMERCIAL INDOOR OUTDOOR



Blue | 12"x24" | **Honed** 



Blue Striated & Chiseled | 12"x24"



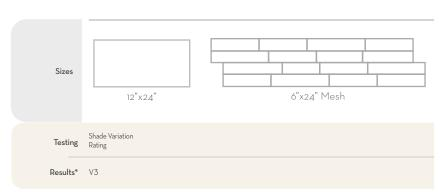
Blue Linear | 12"x24" | Honed



3D on 6"x24" Mesh | Honed



Splitface on 6"x24" Mesh




 $<sup>\</sup>hbox{^*For more information visit www.emser.com. Always consult a professional for proper usage and installation.}$ 

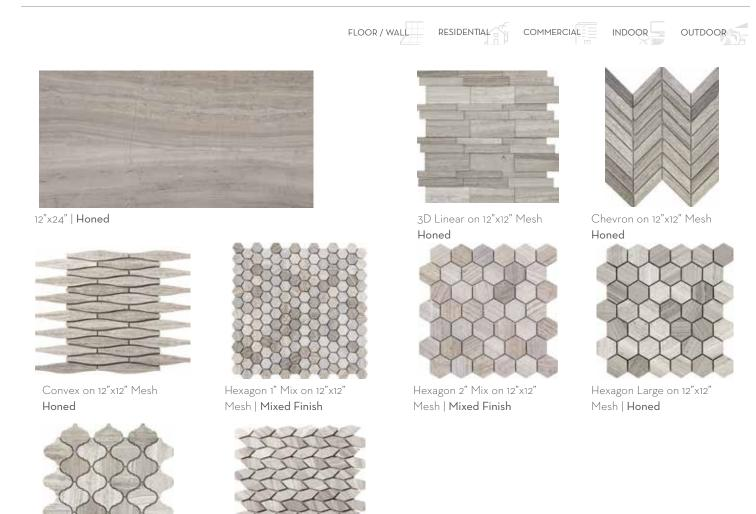
The Metro series offers collections of limestone in a contemporary linear design, along with a variety of mosaics to complete the look of your space.







 $\hbox{^*For more information visit www.emser.com. Always consult a professional for proper usage and installation.}$ 



1"x12" Mini Cigaro | Honed



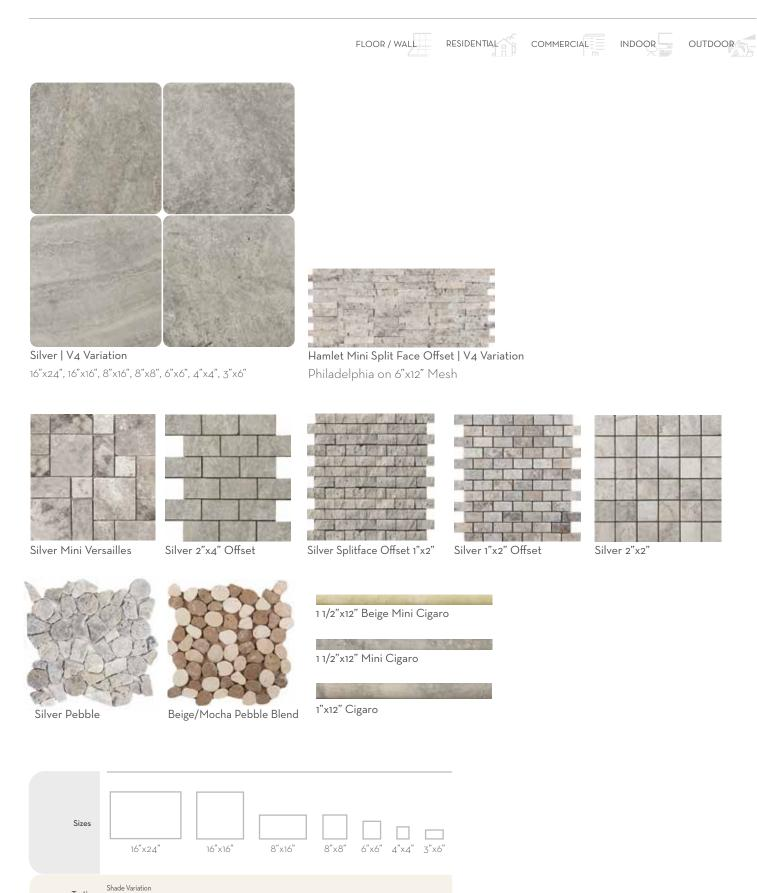
Marquise on 12"x12" Mesh

Honed

Lantern on 12"x12" Mesh

Honed

 $<sup>{}^*\!</sup>For\,more\,information\,visit\,www.emser.com.\,Always\,consult\,a\,professional\,for\,proper\,usage\,and\,installation.$ 



 $<sup>{}^*\!</sup>For more information visit www.emser.com. Always consult a professional for proper usage and installation.$ 

Results\* VARIES BY COLOR

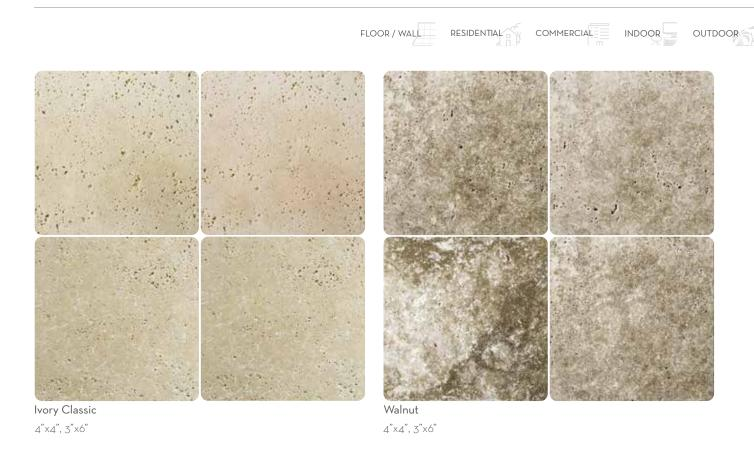
Trav Ancient Tumbled™ stone features neutral colors in multiple sizes and mosaics. This series is notable for its versatility.

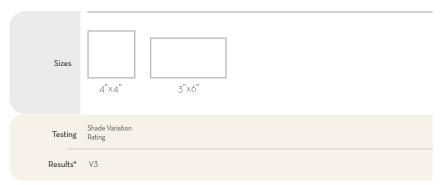






 $<sup>{}^*\!</sup>For more information visit www.emser.com. Always consult a professional for proper usage and installation.$ 





 $<sup>{\</sup>rm ^*For\ more\ information\ visit\ www.emser.com.\ Always\ consult\ a\ professional\ for\ proper\ usage\ and\ installation.}$ 











Ivory Classic | V2 Variation 18"x18"



Valencia | V<sub>4</sub> Variation 18"x18"




Silver | V<sub>4</sub> Variation 18"x18", 12"x24"



Umbria Savera | V4 Variation 18"x18"



Pendio Beige | V4 Variation 24"x24", 18"x18", 12"x24"



 $<sup>\</sup>hbox{\rm *For more information visit www.emser.com. Always consult a professional for proper usage and installation.}$ 

FLOOR / WALL RES

RESIDENTIAL

COMMERCIAL

INDOOR



Silver

Sizes	12"x24"	
Testing	Shade Variation Rating	
Results*	V4	

 $<sup>{}^*\!</sup>For\,more\,information\,visit\,www.emser.com.\,Always\,consult\,a\,professional\,for\,proper\,usage\,and\,installation.$ 












Presidio Ivory 12"x24"



Presidio Ivory Striated & Chiseled 12"x24"





Presidio Ivory Chevron 12"x12" Mesh



Presidio Ivory Rhombus 12"x12" Mesh



Presidio Ivory Pattern 6"x24" on Mesh



Presidio Ivory Splitface 6"x24" on Mesh

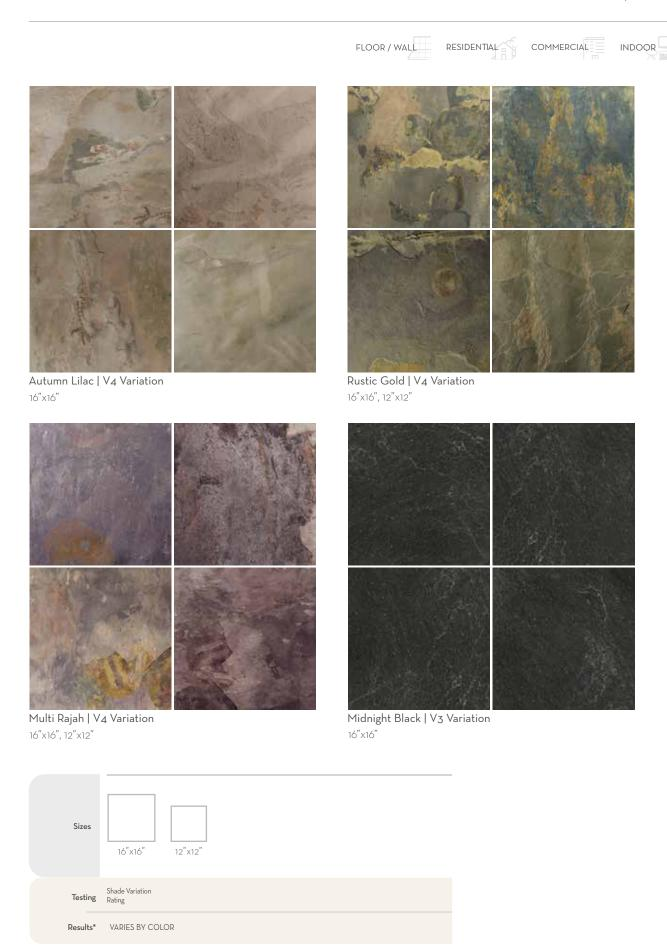
Sizes	12"x24"
Testing	Shade Variation Rating
Results*	V2

 $<sup>\</sup>hbox{\rm *For more information visit www.emser.com. Always consult a professional for proper usage and installation.}$ 

Limestone contains subtle variations in color and veining as a result of minerals that are present during formation. The naturally occurring variations add to the beauty of the stone.

# LIMESTONE





 $<sup>{}^*\!</sup>For more information \textit{visit} www.emser.com. Always consult a professional for proper usage and installation.$ 

Will.

With its natural variation in color and striking layered texture, Slate creates a unique showpiece in any environment.

# SLATE, QUARTZITE, & SANDSTONE

Slate & Quartzite



#### Mini Stacked



Black Quartzite



White Quartzite



Cream Gold Quartzite | Flamed



Corner Piece Available in All Colors\*

### Stacked



Autumn Lilac



Black Quartzite



Rustic Gold | California Gold



Cream Gold Quartzite | Flamed



White Quartzite



Corner Piece Available in All Colors\*

\*Corner sets are interlocking two-piece sets that make up each corner. The dovetail jointed ends with the chiseled/natural edge interlock at the apex, and the straight cut edges on the opposing sides will line up to the corresponding 6x24 piece. Product is produced from natural stone and therefore will vary in thickness ranging from 3/8" to 1".

Testing Shade Variation Rating Shades Variation Rating V4


 $<sup>\</sup>hbox{^*For more information visit www.emser.com. Always consult a professional for proper usage and installation.}$ 

### SLATE, QUARTZITE, & SANDSTONE

Slate & Quartzite




### Borgo Pattern



Cream Gold Quartzite | Flamed


White Quartzite

Borgo Pattern Colors Available in Calibrated/Gauged 6.75"x17.5" Mesh



Slate White Striated & Chiseled

12"x24"



Shade Variation

Testing

Results\*

 $<sup>{}^*\!</sup>For more information visit www.emser.com. Always consult a professional for proper usage and installation.$ 

With a natural variation and an impressive mix of stones, Structure  $^{\text{TM}}$  offers multiple colors in 3D and stacked legers. The blend of texture in the 3D ledger is sure to make a lasting impression.

### STRUCTURE™

Stone Ledger



FLOOR / WALL

RESIDENTIAL

COMMERCIAL

INDOOR



Galaxy Black

Absolute Black 12"x24", 12"x12"

12"x12"

Sizes 12"x24" 12"x12" Shade Variation Rating Results\* V1

<sup>\*</sup>For more information visit www.emser.com. Always consult a professional for proper usage and installation.

Visually striking, granite is a popular choice for countertops and floors due to its high durability and aesthetic qualities.

## GRANITE Polished Granite















Beige Abrasive

Brick Abrasive

Smoke Abrasive

#### Recommended Maintenance

Recommended maintenance

Sweep, vacuum or damp mop as necessary to remove dust, dirt and grit. Remove heavy spills or spots immediately with a heavy detergent and stiff brush or a non-metallic scouring pad. Routinely mop the surface with a neutral liquid cleaner. Use a simple two bucket method-one bucket containing the diluted cleaner and the other containing clear water. Mop in small areas and change the rinse water regularly. Mop up any dirty cleaning solution and allow the floor to dry thoroughly. Under normal conditions, rinsing is not necessary. However, if the surface is extremely dirty, it should be allowed to dry and mopped again. Over time a natural patina will develop. It can be enhanced with a soft buffing. For applications in restaurants/cafeteria service and dining areas, at least once per week - and more often if necessary - the floor should be scrubbed with a solution of all-purpose cleaner and a scrub brush.

#### Cleaning and Maintenance: Initial Cleaning and Seasoning

It is the installer's responsibility to thoroughly clean and remove all grout or mortar from the new tile surface. Because grout joints are porous and highly susceptible to staining, you may wish to protect them with an application of a penetrating sealer. If the floor will be subject to frequent staining by fat, oil or grease, you may wish to apply the penetrating sealer to the tile as well. Follow the manufacturer's directions carefully. Seal the floor only after it is thoroughly cleaned and before seasoning the floor. Season the floor by mopping thoroughly with a double strength application of neutral liquid cleaner.

thoroughly with a double strength application of neutral liquid cleaner.									
Sizes	6"x6"	6"x6" Cove Base	6"x6" Cove Bas	se 6"x6" Co	NVA Basa				
	0 70	o xo cove base	Corner In	Corner Out					
Thickness	9mm	9.5mm	9.5mm	9.5	mm				
Faces	N/A	N/A	N/A	N	N/A				
Finish	Matte	Matte	Matte	Matte					
Edge	Pressed	Pressed	Pressed	Pressed					
Grout Joint Recommendation	3/8"	3/8"	3/8"	3/8"					
Testing	Abrasion Resistance C1027	Breaking Strength C648	Chemical Resistance C650	Water Absorption C373	DCOF ANSI A137.1	Scratch Hardness MOHS	Shade Variation Rating		
Results*	1	≥400 lbf	Resistant	<0.25%	>0.70	8	V1		





Abrasive Finish

- High Breaking Strength TCNA Approved
- Slip & Frost Resistant
- Not Affected By Chemicals & Oils
- Easy & Economical Installation
- Approved For Outdoor Installations
- Lighter & Lower Freight
- Glazed and Unglazed Quarry Brick Sizes
- Additional Field Tile 12"x12" and Trims available via special order (stair treads, pool copings)
- Industrial Floors Available for Industrial Projects (food processing, beverage and/or packing plants)

Unglazed quarry tile is the perfect answer for installations that need added durability and slip resistance. Its extruded/die skin body resists breaking, and the relieved edges resist chipping. For an even higher level of slip resistance, an abrasive surface product is available.

# E-QUARRY Unglazed Quarry

