

Knockout \$1.49 sq. ft.

Construction: Glue Down LVP Size: 7" X 48" Total Thickness: 2mm

Installation: Glue Down Adhesive: PSA





Ashton by MSI \$1.99 sq. ft.

Total Thickness: 4.4mm Wear Layer: 6 mil Attached Pad: 1XPE

York Gray



Maracay Brown



Bergen Hills




Loton Hill



Endura Plus \$2.39 sq. ft.

Construction: Multilayer SPC with acoustic backing Size: 7" X 48" Total Thickness: 4.8mm

Wear Layer: 12 mil with ArmourBead coating



Tidewater \$3.19 sq. ft.

Coastal Scene



Natural Cadence



Size: 8" X 60"
Wear Layer: 12mil
35 year warranty

Mountain View



Perception Taupe




Shady Grove



Rock Lock Plus II \$3.29 sq. ft.

Construction: SPC Size: 7" X 48" Total Thickness: 6mm Wear Layer: 20 mil with MaxProtect

Attached Pad: 1.0mm MaxStepPro Bevel: ColorEdge Emboss: GenuWood SQ. FT. / Carton: 18.91





COREtec Pro Plus \$2.99 sq. ft.

Biscayne Oak



Size: 7" X 48"

Total Thickness: 5mm

Wear Layer: 20mil

Lifetime Limited Warranty

Chesapeake Oak



Copano Oak



COREtec Enhanced \$3.52 sq. ft.

Construction: SPC Size: 9" x 73" Total Thickness: 5.2mm

Wear Layer: 20 mil Attached Pad: 1.2mm cork

Bevel Type: Enhanced Painted Bevel **Finish:** UV Acrylic **Installation:** Floating / Angle Tap **SQ. FT. / Carton:** 36.64

Cairo Oak







Grand View \$3.49 sq. ft.

Harvey



Claremont



Construction: Rigidcore

Size: 9" X 60"

Total Thickness: 6mm

Wear Layer: 20mil MaxProtect

Attached Pad: 1.0mm

MaxStep Pro

Bevel Type: Natural Edge

Finish: Max Protect Installation: Floating SQ. FT./Carton: 21.87

Fire Creek





Rock Lock Plus Tile

\$3.19 sq. ft.

Klondike



Frostburg



Construction: Rigid Core

Size: 12" X 24"

Total Thickness: 6.0mm

Wear Layer: 20mil

MaxProtect

Attached Pad: 1.0mm

MaxStepPro

Bevel Type: Painted Bevel

Finish: MaxProtect **Installation:** Floating

Flintstone





Essentials \$3.49 sq. ft.

Construction: WPC Size: 9" x 60" Total Thickness: 8mm

Wear Layer: 22 mil Attached Pad: 1.5mm IXPE

Bevel Type: Painted Bevel **Emboss Type:** Register Hi Definition

Wood Grain Installation: Floating/Uniclic

Charleston Pine



Caribbean Beech



Genesis

\$4.29 sq. ft.

Construction: HPC Size: 7" x 60" Total thickness: 10mm

Wear Layer: 22 mil Attached Pad: 1.5mm IXPE

Bevel Type: Artisan Edge Pressed Bevel

Emboss Type: Register Hi Definition Wood Grain

Installation: Floating/ Uniclic

Farmhouse Hickory





Colossal

\$4.49 sq. ft.

Construction: WPC Size: 9" x 71" Total thickness: 12mm


Wear Layer: 30 mil Attached Pad: 1.5mm IXPE

Bevel Type: Painted Bevel

Emboss Type: Register Hi Definition Wood Grain

Installation: Floating/ Uniclic

Tigris







Cyrus \$2.37 sq. ft.

Wear Layer: 12 mil **Attached Pad:** 5mm Radiant Heat Installation Zero Acclimation

Akadia



Fauna



Sawatch

\$2.29 sq. ft.

Construction: SPC **Total Thickness:** 6mm **Wear Layer:** 20mil Waterproof Embossed Wood Grain Radiant Heating Compatible

Obispo



Mira Mar



Paragon HD by Shaw \$3.99 sq. ft.

Construction: SPC Size: 7" X 48" Total Thickness: 6mm Wear Layer: 20mil

Registered Embossed


Wisteria



Mansart



Hawthorne



Southern Shores

\$3.89 sq. ft.

Construction: High Density Fiber Core Size: 7" x 48" Total Thickness: 5.0mm

Abrasion Rating: AC4 Digital Print and Embossing PVC Free Product

Paddle



Dockside



Rock Lock \$2.99 sq. ft.

Construction: SPC Size: 6" x 48" Total Thickness: 5.2mm Wear Layer: 12mil

Edging: Micro Bevel Installation: Floating

Teton



Shepherdstown

